The original documents are located in Box 38, folder "Primaries - California (2)" of the Ron Nessen Papers at the Gerald R. Ford Presidential Library.

Copyright Notice

The copyright law of the United States (Title 17, United States Code) governs the making of photocopies or other reproductions of copyrighted material. Ron Nessen donated to the United States of America his copyrights in all of his unpublished writings in National Archives collections. Works prepared by U.S. Government employees as part of their official duties are in the public domain. The copyrights to materials written by other individuals or organizations are presumed to remain with them. If you think any of the information displayed in the PDF is subject to a valid copyright claim, please contact the Gerald R. Ford Presidential Library.

The last published poll in California was in late February 1976. the results were Reagan 52% - Ford 37%.

materials. Please contact the Gerald R. Ford Presidential Library for access to

Some items in this folder were not digitized because it contains copyrighted

these materials.

Reagan Finally Discovers Watergate 3.16.74

thoughts about him. But during the 22-month Watergate crime wave, Reagan, the transof law and order, was strangely mute.

BY GEORGE F. WILL TILL CTITATE TO A one of his colehrated San Gabriel Valley TRIBUNE

SECTION B, PAGE 3

FRIDAY, MARCH 5, 1976



Reagan's Slipping as Carter Slides Upward

By Louis Harris

Nos Angeles Times

HARK SON GRAY OTIS, 1882-1917 HARRY CHANDLER, 1917-1944 NORMAN CHANDLER, 1944-1960



OTIS CHANDLER, Publisher

ROBERT D. NELSON
Executive Vice President and General Manager

WILLIAM F. THOMAS

Executive Vice President and Editor

CHARLES C. CHASE, Vice President - Production
ROBERT L. FLANNES, Vice President and Assistant to the Publishee
ROBERT C. LOBDELL, Vice President and General Counsel
VANCE L. STICKELL, Vice President - Sales

JAMES BASSETT, Associate Editor
ANTHONY DAY, Editor of the Editorial Pages
ROBERT J. DONOVAN, Associate Editor
FRANK P. HAVEN, Managing Editor
JEAN SHARLEY TAYLOR, Associate Editor

5 — Part I!

WEDNESDAY MORNING, MARCH 17, 1976

Too High, Too Soon

Los Angeles Times Tue., Mar. 15, 1976-Pt II

Let's Untangle the 'Maze of Primaries'

Top Democrat Favors National or Regional Votes in Presidential Races

BY CHARLES T. MANATT

inations from going to candidates who merely vantages of the current process, while gain small national pluralities, it would be ne- ishing many of its inequities and absur-

Ford Scores Political Points on 3 Issues

the Democratic-run Congress might

be delaying his 11-month-old request

further grain sales to the Soviet

Tinion in a talk in the White House

BY DON IRWIN

Times Staff Writer

A OIGIS GIM I ICSS HIPICESHIAIA I INICATHIA Shadow of Nixon Over Ford Campaign BY RUDY ABRAMSON LAT 311017 Ford answered by saying that he would leave the as sessment of Nixon as President to history.

CAMPAIGN BRIEFS Voting Bill Defeated

The Senate rejected by one vote a Republican move to

Ford, Carter Claim, No.

Wallace Running
Distant Second in
'Comeback Effort'

CARTER LEAD
Continued from First Page

Y BILL BOYARSKY

Carter, not Wallace; had

Times Political Writer

And Carter, won man

Carter, not Wallace, had captured the bulk of these voters.

And Carter won many others. The survey said he was

Friends, Foes Abroad Wary of U.S. Policies Vietnam, Watergate, CIA Disclosures Stain Reputation Overseas TAMEN AND A BY FRANCIS B. KENT

"For the first time, the United States has refrained from countering a Soviet political challenge by making a cowerful demonstration of its own. As a result, U.S. prestige and world power have declined, and there is growing doubt among friends and allies about America's will to prevent the Soviets from obtaining unilateral advantages."

A British intellectual monthly, Encounter, commented in a similar vein, referring to the "confusion and dismay" evident in the world today, and adding:

The reason is not hard to find. It lies in the inability or unwillingness of the United States to discharge the responsibilities she has hitherto assumed as the leader of the Free

Assessment of Governor Brown as expressed in Editorial of L A. Times March 17, 1976

- Governor Brown is very popular in the state; Californians like his life style and his frugal management of their tax dollars. He has received the highest approval rating in the history of polling in the state but his popularity rests more on image than on achievement.
- His record over the first 14 months of his term suggests that Brown has been too ready to impose unnecessary limits on himself too willing to to lower even reasonable and attainable expectations by his insistence that government, like most citizens must accept an era of limits "a lowering of expectations".
- Some issues which he must face in California are:
 - l) the California unemployment rate remains much higher than the national average.
 - 2) there has been no resolution of the medical malpractice crisis
 - 3) there has been no discernible progress toward reform and equalization of school taxes
 - 4) there has been no sign of forceful support by the Governor of the Coast Preservation Plan, now facing strong opposition in the Legislature
 - 5) The University of California may have to curtail enrollment for lack of adequate funding in the fall
 - 6) The Governor has been in no hurry to fill scores of vacant positions, despite his insistence that they must have more consumer representatives
 - 7) there has been no attention paid to the increasing financial plight of local governments, which are bound and by state law to a restrictive tax base

To the Governor's credit, there has been no general tax increase in his first two budgets, but only because of the \$800 million surplus that was left him by Governor Reagan. Although he was able to secure agreement on a farm labor collective-bargaining statute - the first in the nation, the agreement is inoperative because of a deadlock over emergency funding in the Legislature.

Brown as a presidential candidate can point to no significant record of achievement that is likely to capture national attention, although his rhetoric and personality certainly will. He is attractive, articulate and intelligent but he must present a surer demonstration of leadership to be considered.

Gov. Brown Joins Democratic Race As Favorite Son

SACRAMENTO (AP) — Gov. Edmund Brown Jr. said last night he will run as a favorite son candidate in the California primary June 8.

The 37-year-old Democratic governor ended months of speculation and almost daily queries from reporters by saying in an interview here:

"I will name a steering committee Monday. I will take whatever steps are necessary to put my name on the hallot Yes I'm a candidate Brown Enters Calif. Race

By James R. Dickenson Washington Star Staff Writer



Brown Names 7 to Medical Board

Acupuncturist, Two
Women Among Picks

ALEDICAL BOARD

I.Irrailli.10 Head Brown

Lampaign 11. Governor Insists He Is 'Serious' Candidate

in Nationwide Effort BY TOM GOFF

articulate my ideas and thoughts on where the country ought to be going. . If it meets with a favorable response and if that grows, then the undertake ing will not only be serious, but and Cossiul."

. Brown said he did not procose to "string out a laundry list or a set of boxes and packages of things that have been done."

What he has to offer, he said, is "a process, an energy and a commitment to a particular style of government and an approach, and that's all,

and the people can make their choice." Brown has prided himself on his "new approach" to politics, his openness and his commitment to bring

come for a cending sale business of the way before McCartay son wet un to take a seat alengar) the go and

In rapid-fire order, Brown: -Announced the appointment of

seven members to the new state Medical Quality Board. -Filled a vacancy on the state Agricultural Labor Relations Board

that could help break a legislative tieup over allocating needed funds to the board.

-Reappointed two members to

Brown's Bombshells: Skip the Ira-la Traditional Spontaneity Abandoned for Unorthodox Style BY BILL STALL Times Stail Writer This walk walking to walking to the state of the state of the state of the

EXPECTED AN ENDORSEMENT

Brown Gets Ultimatum, Lecture From McCarthy

SACRAMENTO—Gov. Brown ex- He also lectured Brown on his part


Bill to Save Coast Farmland Proposed: Measure Is Third Element in Shoreline Protection Package

BY BILL STALL
Times Staff Writer

Funds for the program, \$25 millioriter n, would come from a proposed \$290 ain ownership and continue to product

. . PASSO S

Bell to Pour More of His Funds Into Senate Race



LA.T. 3-18-76



Popcorn Mentality Francisco Control Cont



WHAT INCUMBENCY DOES FOR FORD CAMPAIGN AAT 3-19-76 Leaving Small Town, Entering Big City

BY KENNETH REICH

have arranged to address an official Bicenten-

nial colchection in a government mark as nort

the Winston-Salem Journal devoted pages of their Sunday morning editions to Ford's visit

The Presidency: What Makes Jerry Run?

Gov. Brown Pushes 'New Ideas,' but His Action Harks Back to Old Politics

Furthermore, as a result of reforms in the interviewers that his chances of getting the

CALIFORNIA ORGANIZING COMMITTEE PRESIDENT FORD COMMITTEE

Earl Adams

Clifford R. Anderson

Assemblyman Dixon Arnett

Mrs. Nita Ashcraft

Charles Bakaly

Dr. William S. Banowsky

Robert S. Barnes

Robert F. Beaver

Dr. Arnold Beckman

Mrs. Marcia Bents

Mrs. Margaret Brock

Mrs. Elsie Buchenau

Asa Call

Roy Crocker

Stuart Davis

John V. Diepenbrock

Kim Fletcher

John P. Guerin, Jr.

Paul Haerle

James Halley

Bruce Hazard

David B. Holland

John H. Holoman

Norman Houston

David James

Louis Johnson

Robert C. Kirkwood

C. Douglas Kranwinkle

Assemblyman Jerry Lewis

Putnam Livermore

Mrs. Katie Martinez

Robert Mayer

Peter McAndrews

Arch Monson, Jr.

Assemblyman Frank Murphy

David Packard

Leon Parma

Charles Reed

Henry Salvatori

Taft Schreiber

Waller Taylor

Charles Thomas

Congressman Bob Wilson

Attorney General Evelle Younger

NORTHERN CALIFORNIA COUNTY CHAIRMEN/STEERING COMMITTEE

ALAMEDA COUNTY

Thomas McLaren Dagmar Fulton

BUTTE COUNTY

Maynard C. Craig

CALAVARAS

Mrs. Richard S. (Alice) Chapman

COLUSA COUNTY

Ralph Nissen

CONTRA COSTA COUNTY

Daniel Van Voorhis Betty Boggess Joseph Duffel Harlan Gelderman Penn Keller

EL DORADO COUNTY

Bud Hamilton (Lloyd B.)

FRESNO COUNTY

Austin B. (Ben) Ewell, Jr. Mrs. Richard (Shirley) Brinker Michael Cardenas Lawrence C. Wayte

GLENN COUNTY

Daniel Paul Jack Brush Walt Dreschler Laura Carlson

HUMBOLDT COUNTY

Mrs. Joan Norberry

MADERA COUNTY

Jerry Barden ("JJ") Elsie Buchenau

MARIN COUNTY

Melville Owen Senator Peter Behr Sally Rakow (Mrs. John) Kirk Alan Pessner Jack Fiorito

MENDOCINO COUNTY

Mrs. Dennis (Pat) Denny George Hammond Francis A. Nichols Bill Pauli

MERCED

Tony Diavatis

MONTEREY COUNTY

June C. Duran Sebastian Bordonaro Karl von Christierson Jack Westland

NEVADA COUNTY

Albert Troost

PLACER COUNTY

James H. Grubbs

SACRAMENTO COUNTY

John V. Diepenbrock Mrs. Rita Marra William Collard Robert Brosemer Mrs. Lola Brekke

SAN FRANCISCO COUNTY

Putnam Livermore Miss Joan L. Irwin Robert E. Mayer Arch Monson

SAN MATEO COUNTY

Bruce Mitchell
Aylett Cotton
Judge Frank B. Blum
Thomas Ford
Peg Marsh
Robert Wood

SANTA CLARA

Frank Verlot Halsey Burke Mrs. Imogene Hilbers Wesley "Bud" Hubbard

SANTA CRUZ

Carl Conelly
Harry Lucas
John L. Ritchey, III
Paddy (Geneveve) Smith
Jeanne Wileman
Malio Stagnaro
Warren W. Littlefield

SHASTA COUNTY

Gary Arel

SIERRA COUNTY

Thomas Vilas

SOLANO COUNTY

J. Clinton Peterson Drucella Campos Loretta C. Ceasar Robert H. Power Charles B. Wood

SONOMA COUNTY

Thomas P. Kelly, Jr.
Mrs. Donald H. Helgren
Lee Evans
James Groom
Ralph K. B. Clay

TEHAMA COUNTY

John Swetka Rev. J. A. Barber Larry Lalaguna Mrs. Pauline Marinoff Philip Wray

YOLO COUNTY

Stan Walton

SOUTHERN CALIFORNIA COUNTY CHAIRMEN/STEERING COMMITTEE

IMPERIAL COUNTY

Yvonne Smith
J. Ward Casey
Mrs. Gene Woodland (Juanita)

KERN COUNTY

Sid Chapin
Eugene Winer
Burton H. Armstrong
R. Mack Phillips
Reta Wettenbarger
Dr. Charles McCall

KINGS COUNTY

Terry Harper

ORANGE COUNTY

Marcia Bents
Gus Owen
Sandy Berwick
Harriett Wieder
Ray Quigley
John Segmore
Russell Knott
Bill McGarvey
Sam (Robert S.) Barnes
Do tie (Dorothy B.) Stillwell
C. Thomas (Tom) Wilch
William P. Ficker

RIVERSIDE COUNTY

Ed McCoubrey Mrs. Harrison (Ethel) Silver Dallas Holmes Barbara Foster

SAN BERNARDINO COUNTY

Robert V. Fullerton William E. Jackson Albert L. Johnson John J. Butler Steve Edwards Nan DeMent Bill Leonard

SAN DIEGO COUNTY

Al Anderson

SAN LUIS OBISPO

Dave Rowe

SANTA BARBARA COUNTY

Theodore (Ted) Roche Christopher Nicholas Mrs. Gertrude Calden Maurice F. Richards Eugene L. Huseman Mrs. Ada S. Wing Gerald Thede

TULARE COUNTY

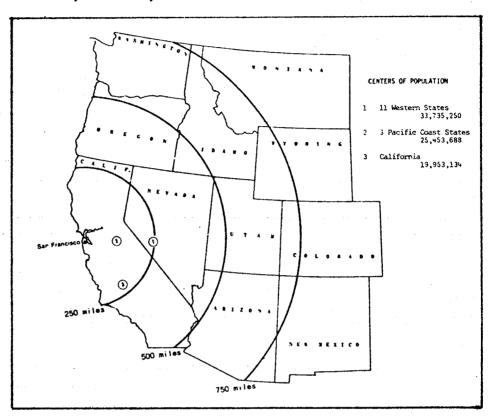
Mrs. Florence Doe Bert Dennis William Rodgers Mrs. Betty Goettle N. B. (Tad) Martin

VENTURA COUNTY

Ralph Cormany
Carl Lowthrop
Mike Wallace
Mrs. Lyman (Joan) Brown

. ٠

COMMUNITY ECONOMIC PROFILE for the City and County of San Francisco, California



1. GENERAL

San Francisco was incorporated April 15, 1850. It has a consolidated City-County Government with Mayor-Council structure. San Francisco is the West's financial capital, and the administrative center for many of the nation's leading corporations. The city is also the West Coast operation's headquarters for a majority of the Federal agencies. It's economy is diverse and balanced. Service industries, government - federal state/city, etc., finance, insurance and real estate, play an important role in the city's economy.

2. ECONOMIC GROWTH AND TRENDS

	1950	1960	1970	1972	1973	1974
Population	775,357	740,316	715,674	689,800	681,200	£75,600 _,
School Enrollment	70 ,72 8	89,355	86,672	78,829	77,320	71,298
Total Taxable Retail	1,352mm	1,753	2,281mm	2,412~~	1,193mm	3,647mm
Sales (rm=million)						*

SCURCES: U.S. Census Bureau, San Francisco Board of Education and California State Board of Equalization.

3. CLIMATE

Period	Average Min.	e Tempera Mean	ture Max.	Rain (Inches)	<u>1_AM</u>	Humidity 1 PM	7 PM
January	45.7	50.9	56.0	4.51	79	66	67
April	49.3	55.3	61.2	1.63	82	59	71
July	53.2	58.5	63.8	.01	92	72	81
October	54.6	61.4	68.2	1.06	79	60	66
Year	50.9	56.7	62.4	20.66	85	65	72

OTHER REMARKS

Elevation: 52 feet
Prevailing winds/mean hourly speed: w/8.7

Source: National Weather Service

4. TRANSPORTATION

Rail:	Southern Pacific, Western Pacific, Union Pacific, Santa Fe.
Truck:	18,600 truck lines in California, 355 carriers domiciled in San Francisco. Overnight delivery to: North to Portland, Oregon, South to Los Angeles, East to Reno, Nevada and all major points in between.
Air:	$14\ \mathrm{miles}$ to San Francisco International Airport. All major passenger and freight lines.
Commute Service:	San Francisco Municipal Railway (intra-city); AC Transit and Bay Area Rapic Transit (BART) to the East Bay Cities; Greyhound Bus and Southern Pacific Railroad to Peninsula areas; Golden Gate Bridge District Bus and Ferry service to Marin County.
Water:	Port of San Francisco. Services available: LASH, BULK, general cargo, containerization and barge service.
Highways:	<u>U.S.</u> 1, 280, 101, 480; <u>Interstates:</u> 80, 580, 680.

5. INDUSTRIAL SITES

San Francisco has one industrial park site of 73 acres with a total of 2767 acres zoned industrial. Typical sales prices in 1974 were from S3.00 to S7.00 per square foot, depending upon location.

The industrial terrain is flat; drainage satisfactory. The subsoil in certain undeveloped parts of the southeastern portion of the city requires piling unless the soil is escavated and replaced with acceptable fill. Sizes of sewer lines range from 8 to 54 inches.

6. WATER SUPPLY

Name of Supplier: San Francisco Water Department, City and County of San Francisco, 425 Mason Street, San Francisco, CA. 94102

Water is delivered to reservoirs from 3 watershed areas: San Mateo County, Santa Clara County, Alameda County, Yosemite Park.

Average Consumption:

1973 - 1974:

98.7 millions of gallons daily.

Charges for water based on the following plus service charge:

32.402 cents per 100 cu. ft. for first 3,3000 cu. ft. 28,622 cents per 100 cu. ft. for next 30,3000 cu. ft. 22.952 cents per 100 cu. ft. for next 300,000 cu. ft. 17,281 cents per 100 cu. ft. for next 7,66,700 cu. ft.

Water Connection Charges:

5/8 to 1 inch service 1 1/2 inch service 2 inch service

\$380 490 560

over 2 inch service

Actual cost.

7. SEWER SERVICE

Name of Supplier: San Francisco Department of Public Works, Division of Sanitary Engineering, City and County of San Francisco, 770 Golden Gate Ave., San Francisco, 94102. Telephone: (415) 558-2131

Capacity of sewer plant: 340 million gal/day Peak flow: Max. rate dry weather 192 million gal/day. Max. rate wet weather 288 million gal/day.

Sewer service charge: meter and use charge is 85¢/month per dwelling unit, \$1.70 every two months. Base meter charge according to size of meter plus 40% of water charge. Those accounts used solely for irrigation purposes can be totally exempted from all sewer service charges. All users who consume 200 cubic feet or less of water per month are exempt from sewer service charges. Industrial waste charge: Based on concentration of grease, suspended matter and chemical oxygen demand.

8. STORM DRAINS AND FLOOD CONTROL

San Francisco's master plan for wastewater management was adopted in 1973. Charge assessed: Private properties assessed for 12" sewers; over 12" financed from ad valoreum tax.

San Francisco Department of Public Works, Division of Sanitary Engineering, City and County of San Francisco, 770 Golden Gate Ave., San Francisco 94102. Telephone: 558-2131 Contact:

9. STREET IMPROVEMENTS

Dedication requirements: Dedicated by acts of the Board of Supervisors. Land owned in fee or by irrevocable easement.

Improvement requirements: Must meet city standards.

Contact: City Engineer, Street Improvement and Assessment Section, City Hall, Room 362A, San Francisco, 94102 Telephone: 558-3888.

10. NATURAL GAS AND ELECTRIC POWER

Name of Supplier: Pacific Gas and Electric Company.

For rates applicable to the City and County of San Francisco, contact PG & E Customer Services Department located at 245 Market Street, San Francisco 94105 Telephone: 981-3232

11. TELEPHONE

Name of Supplier: Pacific Telephone and Telegraph.

For rates and types of service applicable to the City and County of San Francisco, contact the Main Offices located at 140 New Montgomery Street, San Francisco 94105 Telephone: 542-9000

12. TAX RATES (Fiscal Year 1972/1973)

- A. Property Tax: \$12.75 per \$100 assessed value (assessed value is 25% of full cash value as determined by assessor).
- B. Personal Property & Inventory Tax: (unsecured property) \$12.75 per \$100. The basis is last year's property tax rate. California has a provision which reduces the assessed value of inventories by 45% (Section 219, Revenue and Tax Code).
- *C. 1% Flat Rate Payroll Tax: Levied against all firms. Firms can allocate employee time based upon work performed in San Francisco versus work performed outside the city.
- *D. <u>Business License Gross Receipts Tax:</u> 80¢ per \$1000 for wholesalers and manufacturers; \$1.00 for retailers per \$1000; \$2.00 per \$1000 for professionals and others.
- E. 5% Utility Users Tax: This tax has a number of exemptions based on interstate commerce and other federal requirements.
- F. 10% Commercial Off-Street Parking Tax:
- G. Retail Sales Tax: State 4 3/4%, City/County I 1/4%, Bay Area Rapid Transit District 1/2%; Total: 61/2%.
- The firm pays only the higher one of these two taxes.

13. SAN FRANCISCO CITY AND COUNTY LABOR MARKET AREA JULY 1974**

37,800	Wholesale Trade
110,300	Services
88,200	Government
55,100	Retail Trade
	110,300 88,200

**Based on a total wage and salary employment figure of 483,600. Wage rates, extent of unionization, fringe benefits, and related information for specific industries and job classifications may be obtained from the Employment Development Department, Attention: Northern California Employment Data and Research, P.O. Box 7774, San Francisco 94120 Telephone: 557-3052

14. MANUFACTURING EMPLOYMENT

There are many manufacturing plants in the Dity and County of San Francisco as well as in the nearby East Bay and Peninsula communities. The firms listed below are some of those headquartered in San Francisco. Employment figures reflect the company's total employees in the United States.

Name of Company	Production	Employees
Boothe Computer Corporation	Computer Equipment	504
Crown Zellerbach Corporation	Paper Products	31,850
Foremost-McKesson, Inc.	Chemicals, Pharmaceuti- cals, Dairy Products	17,000
Levi Strauss & Company	Apparel	28,000
Pacific Lumber Company	Lumber, Plywood, Millwork	2,200
Potlatch Forests, Inc.	Forest Products	11,000
Schlage Lock Company	Builders-Hardware	1,615
Standard Oil Co. of California	Petroleum Products	32,000

15. NON-MANUFACTURING EMPLOYMENT

Name of Company	Type of Business	Employees
American President Lines, Ltd.	Ocean Shipping	725
BankAmerica Corporation	Holding Company	50,951
Bechtel Corporation	Engineering & Heavy Constr.	20,000
Consolidated Freightways, Inc.	Trucking	13,000
Del Monte Corporation	Food Producer & Distributor	24,500
Di Giorgio Corporation	Consumer Products & Land Resources	5,000
Fireman's Fund America Insurance Company	Property & Casualty Insur.	12,000
Marcona Corporation	Resource Development; Ship- ping, Mining	265
Natomas Company	Holding Company	104
Pacific Far East Line	Ocean Shipping	250
Pacific Gas & Electric Company	Power Company	26,333
Pacific Telephone & Telegraph	Telephone Company	97,114
Southern Pacific Transportation	Railroad	44,271
Transamerica Corporation	Diversified Services	25,000
Wells Fargo and Company	Holding Company	11,827

16. COMMUNITY AND CIVIC FACILITIES

- a. Police Department: Personnel consists of 1958 uniformed officers, 523 civilian employees (clerical etc.). There are 339 automobiles, 11 patrol wagons, 12 trucks, 239 cycles, 8 station wagons and 2 helicopters.
- Fire Department: Personnel consists of 1257 employees 1781 uniformed, 56 non-uniformed. There are 44 engine companies 20 truck companies, 2 rescue companies, 1 salvage company, 1 fireboat, and 3 airport units (2 crash rescue, 1 structural).
- c. <u>Insurance Services Office</u>: Source of rating Pacific Fire Rating Bureau (San Francisco is rated District 1, Classification 2).
- d. <u>Health:</u> San Francisco has 21 general respitals with over 6,516 total bed capacity and 5 specialty hospitals with over 1,935 total bed capacity. It also has 3,033 physicians/surgeons, 772 dentists, 118 optometrists, and 240 chiropractors.

- e. <u>Education:</u> 103 elementary schools, 11 junior high schools, 18 high schools, 1 community college, 4 colleges or universities. Total public school enrollment: elementary: 35,439; junior high school 17,263; senior high school: 18,596
- f. <u>Cultural</u>: Opera, Symphony, Ballet, Chinese Cultural Center, Japanese Cultural Center, International Film Festival, 540 Churches, 7 libraries, 120 newspapers, 45 radio stations, 7 TV channels received directly, 1 TV cable system, 136 theatres and professional teams in all major sports.
- g. Other Public Recreational Facilities: 120 parks and many miniparks, 78 playgrounds, 6 golf courses, numerous tennis courts, 10 swimming pools, 5 1/2 miles of ocean beach, 1 lake, 1 fishing pier, Marina small craft harbor, and a zoo.
- h. Financial: 40 banks with 157 branches and 25 savings and loans with 39 branches.

17. HOUSING AVAILABILITY: PRICES AND RENTALS

Rentals for one and two bedroom apartments and duplexes range from an average of \$150 to \$425 per month; rentals for two and three bedroom houses range from \$250 to \$550 per month.

The majority of sale prices of existing homes were from \$45,000 to \$65,000 during 1974. Many suburban residential areas within 10 miles of San Francisco offered homes with a price range of 35,000 to \$65,000.

There are 124 motels and hotels in the city, encompassing over 20,000 rooms; all of which are suitable for business visitors and conventions.

18. FOR FURTHER INFORMATION CONTACT:

The Greater San Francisco Chamber of Commerce 465 California Street San Francisco, California 94104 (415) 392-4511

REVIEWED FOR STATEWIDE STANDARDIZATION BY:

The California Chamber of Commerce Department of Economic Development and Research 455 Capitol Mall Sacramento, California 95814 History

When California became a part of the United States in 1848, San Francisco was a community of 820 people, 200 houses, one school and one newspaper. San Francisco became an incorporated city April 15, 1850, following closely the establishment of San Francisco County, February 18, 1850. In 1856, the City and County boundaries of San Francisco were adjusted to make them co-extensive.

Juan Rodriguez Cabrillo discovered the Farallon Islands (now a part of San Francisco) in 1542. Sir Francis Drake, famed English explorer, discovered Drake's Bay, a few

miles north of San Francisco; in 1579.

In 1769 Don Gaspar de Portola and his little band of adventurers were the first to glimpse San Francisco Bay from the nearby hills on the south. Six years later the ship San Carlos, under the command of Don Juan Manuel Ayala, sailed through the Golden Gate to enter San Francisco Bay.

Location

San Francisco occupies the upper part of the rugged San Francisco Peninsula stretching over the rising slopes of numerous hills and extending into the waters of the Bay. Elevations vary from below sea level to 933.6 feet, U. S. Base. The city boundaries include 46.38 square miles of land and a large, submerged area, making a total of 93.2 square miles. Bounded on three sides by water, San Francisco is joined with the Marin Peninsula section on the north by the Golden Gate Bridge, which contains the second longest single span in the world -4,200 feet. San Francisco Oakland Bay Bridge - a series of structures 23,000 feet in length.

Climate

San Francisco is air-conditioned by nature, relatively warm in winter and cool in summer. The annual average of sunshine in San Francisco is 65 of every 100 possible hours. Few prominent cities in the nation experience more sunshine. The climate varies in the different sections of the city. Some sections are almost free of summer fog—in others, fog is a frequent visitor during July and August. September and October are generally considered the warmest and most pleasant months of the year. Snow is non-existent. Most other Bay Region cities have more typical summer weather than San Francisco's—warmer, drier, less fog.

The daily mean maximum temperature in San Francisco is 62.6°. The daily minimum temperature is 50.4°. The average daily temperature range is 12.2°. Because San Francisco's climate varies little from month to month, a seasonal wardrobe is unnecessary for a resident or visitor. The most common attire for women and the most comfortable in this climate is moderate weight clothing. Light weight coats can be worn over a suit or street dress. Men usually wear medium-light weight suits any month of the

year.

		TO A CONTRACTOR	AND A SECURITY OF THE PARTY OF	
	Temperature	Precipitation	Relative H	umidity
	Average Monthly	Total	8:00 a.m.	Noon- Local-
January	51.0	3.37	81	65
February	55.0	0.19	61	44
March		2.12	71	59
April	53.8	0.01	69	59
May		0.22	76	69
June	57.8	0.57	Ag. 80	72.2
July		Trace	83	744
August		0.01	84	723
September		Trace	72	58
October	63.1	1.90	775	57.
November		3.99	76	61
December	<u> 53.7</u>	5.35	79	70

Government

The City and County of San Francisco has identical houndaries and a consolidated government. Legislative powers are vested in a board of supervisors of 11 members, five and six being elected every two years for four year terms. The mayor, assessor, city attorney, public defender, district attorney and sheriff are elected by the people for terms of four years. Superior and municipal court judges are elected for six years. The chief administrative officer and controller are appointed by the mayor and have permanent tenure.

and have permanent tenure.

The mayor appoints members of commissions, boards, authorities and agencies pertaining to art, recreation, parks, parking, permit appeals, police, public utilities, redevelopment, retirement (in part), and welfare, and may remove his appointees except for those in civil service, public utilities, park and recreation, members of the school board and welfare commissioners. The mayor has power of veto over legislation. Under a charter amendment approved by the voters in 1971, San Francisco switched from an appointed school board to an elected board in 1972. San Francisro has operated under five charters, granted in 1850, 1856, 1861, 1898 and 1932. The 1932 charter was recodified without substantive change in 1971.

Population

The 1973 estimated population of the five-county San Francisco-Oakland Standard Metropolitan Statistical Area (Alameda, Contra Costa, Marin, San Francisco and San Mateo counties) is 3,140,000. The total nine-county Bay Area population (the Metro area plus Napa, Santa Clara, Solano and Sonoma counties) is 4,802,800. The 1973 estimated population of San Francisco is 681,200.

The official 1970 census figure for San Francisco is 715,674. Of this total 57.2% are white, 14.2% are Spanish-American, 13.4% are black, 13.3% Oriental and other minority groups compose the remaining 1.9%. The 1970 count showed 43,003 people under the age of 5; 153,088 between 5 and 20 years old; 248,678 between 21 and 44; 233,614 between 45 and 74; and 37,291 over 74.

Welcome to Greater San Francisco.

This brochure has been compiled to briefly answer questions most frequently asked of the Greater San Francisco Chamber of Commerce by some 90,000 prospective residents, visitors, students and other interested persons annually.

The Greater San Francisco Chamber of Commerce is one of more than 3,000 chambers of commerce in the United States actively at work making communities better places in which to live and work, seeking new industry, working for better transportation, promoting more domestic and world trade and, in general, dedicating themselves to maintain and improve the free enterprise system which makes America mighty in the world scene.

Voluntary membership from 6000 local businessmen in San Francisco has made it possible for us to provide this booklet plus many other services for our local citizenry, visitors and those who we hope in the future will be able to visit everybody's favorite city—San Francisco.

Executive Vice President

We regret that we are unable to answer requests for the following: autographs, biographies, books, charts, color or black and white pictures, decals, diagrams or graphs, flags, lists of people, magazine articles, pictorial or product maps, post cards, posters, product samples, road maps, specimens of rock, minerals, soil, flowers, water, etc., stamps and coins, further state information.

California Information

Some highlights about California are as follows: Land Area: 100,353,920 acres or 156,803 square miles Population: 1970 Census, 20,098,863; 1960, 15,717,204 1950, 10,586,223; 1940, 6,907,387

State Flag Bear Flag

State Motto "Eureka" (I have found it)

State Flower Golden Poppy State Bird Valley Quail

State Tree California Redwood

Highest Elevation: Mt. Whitney, 14, 496 feet

Lowest Elevation: Death Valley, 282 feet below sea level





- 1. Alcatraz Island 1% miles north
- 2. Candlestick Park
- 3. Chinatown
- 4. City College of San Francisco
- 5. Civic Center
- 6. Cliff House
- 7. Coit Memorial Tower
- 8. Ferry Building
- 9. Fisherman's Wharf
- 10. Golden Gate Bridge
- 11. Golden Gate Park
- 12. Kezar Stadium

- 18. San Francisco-Oakland
- Bay Bridge Brate

17. Presidio of San Francisco

13. Livestock Pavilion

(Cow Palace)

15. Palace of Fine Arts

16. Portsmouth Square

14. Opera House

- 19. San Francisco State College
- 20. Treasure Island
- 21. Union Square
- 22. University of
- San Francisco
- 23. Zoo

San Francisco

Prominent among distinguished communities of the nation and the world, rich in history and character, fortunate in location, citadel of western business, industry and education — San Francisco is intensely real and genuine. Key to the rich and diversified resources of northern California and strategically centered in Pacific Coast commerce, finance, industry and agriculture, San Francisco has active people engaged in a broad range of occupations and industry. The day time population exceeds a million.

Planning a Change?

Helpful guides when planning a change include the class sified sections of the local newspapers, particularly in reference to specific job opportunities and available housing, and classified sections of city telephone directories - usually available in the larger city library and telephone company business offices. The latter may supply a key to specific business activities.

Housing

San Francisco is an apartment-oriented city, where two out of three of the housing structures are multi-unit. About-65% of all housing in the city is renter occupied.

There are twelve major residential areas within the city each with well developed shopping, educational and recre ational facilities and easy access to the downtown district Detached houses predominate in the western section of the city; high-rise and large apartment complexes mixed with expensive single and semi-detached houses are spreading the northeastern section; and semi-detached, row houses and low-rise apartment buildings are to be found in prac-Monthly rents generally range from an average of \$150

to \$350 for one and two-bedroom apartments and duplexes to \$235 to \$600 for two or three-bedroom houses.

Homes for sale range in price from \$30,000 to \$250,000 or more. In the city's prime residential areas the average price is \$84,000 and very few are available. Although a few single family residences are still being built in San Francisco, most of the new subdivisions are to the south of the city in San Mateo County, across the Golden Gate Bridge in Marin County, and to the east of the Bayein Contra Costa and Alameda Counties.



Utilities

San Francsco is the headquarters of the country's second largest operating utility, Pacific Gas and Electric Company, which serves 48 counties in Northern California. Their Vallecitos Plant near Livermore was the world's first privately financed nuclear power plant, and they have built the country's first geothermal plant in nearby Sonoma County.

Water comes from the Sierra Nevada mountains and Hetch Hetchy Reservoir through a 167-mile pipeline system and is stored in several reservoirs in Alameda and San Mateo counties. San Francisco has one of the world's highest percentages of telephone usage.

Education

Few cities in the world offer finer or more diversified educational opportunities. Under the jurisdiction of the Board of Education of San Francisco, there are 136 public schools with a total average daily attendance of approximately 75,540. 22,996 are additionally enrolled in parochial schools.

Higher education institutions in San Francisco include: San Francisco State University, City College of San Francisco, San Francisco College for Women, University of San Francisco, and Golden Gate College. The University of California maintains several branches in San Francisco, including the Colleges of Medicine, Dentistry, Pharmacy, Hastings College of Law, and San Francisco Art Institute. Stanford and the University of California at Berkeley are both within convenient commuting distances of San Francisco

(Note: For more detailed information about San Francisco's public school system, write to the Board of Education, 135 Van Ness Aven San Francisco 94102.)

Medical Facilities

San Francisco's public health facilities include bacteriological and chemical laboratories, consolidated inspection services, San Francisco General Hospital and six emergency hospitals, Laguna Honda Home for Aged Indigents, and many health control facilities scattered throughout the

Federal hospitals in San Francisco include Letterman General, Veterans' and Public Health Service Hospitals.

The University of California Medical Center in San Francisco includes two hospitals, several research institutes, and Schools of Medicine, Dentistry, Pharmacy and Nursing. In addition to these, the city has over twenty private general and specialized hospitals, numerous clinics, rest and convalescent homes, and hundreds of physicians. surgeons and specialists in all branches of medicine and dentistry.

New residents in need of the services of a physician or dentist may wish to take advantage of the Referral Services offered by the

> San Francisco Medical Society 250 Masonic Avenue San Francisco 94118

> San Francisco Dental Society 450 Sutter Street San Francsico 94108



Breakdown of the Care	
Breakdown of the San Francisco working p	
	July
Mineral extraction	1973
Construction	10.000
Manufacturing	19,000
Transportation, Communications, Utilities.	
Trade, Wholesale and Retail	- 54,300
Finance, Insurance Real Fateta	92,300
Finance, Insurance, Real Estate Services	- 68,000
Government	107,800
Total	87,000
	479,700
	December
	1973
Total employment S.FOakland SMSA	1,284,700
lotal unemployment S.F. Oakland SMSA	105,600
Per cent of labor force unemployed	8.1%
	O.T. 10

Most Government positions are with Civil Service. The agencies serving this field include:

> San Francisco Civil Service Commission 151 City Hall, San Francisco State of California Personnel Board 515 Van Ness Avenue, San Francisco U. S. Civil Service Commission Regional Office 450 Golden Gate Avenue P.O. Box 36010, San Francisco

Salaries and Wages

Average monthly earnings for selected occupations in October, 1973, based on a survey of the San Francisco Bay Area (Alameda, Contra Costa, Marin, San Francisco, San Mateo, and Santa Clara counties) by the Bay Area Salary

Accounting Clerk	
Tabulating Clerk	- \$647.00
Tabulating Machine Operator.	672.00
Computer Operator	835.00
Engineering Draftsman	. 840.00
Junior Clerical Level	560.00
Secretary-Stenographer-Clerk	772.00
Registered Nurse	950.00

pations for memare:	olant occu-
Carpenter	#1060 AA
Electrician	\$1062.00
Machinist.	1046.00
Plumber-Pipefitter	1039.00
Watchman	999.00
Janitor.	685.00
Laborer.	680.00
Helper (maintenance)	\$ 726.00
Garage Attendent	842.00
Stock Clark	860.00
Garage Attendant Stock Clerk Truck Driver (links)	712.00
The state of the s	1038.00
Truck Driver (heavy)	1085.00
Cinip' Mass detailed !- i	

Note: More detailed information about your specific occupation— job availability, salary, etc.—write to the San Francisco office of he California Employment Development Department, 745 Franklin

Taxes (1973/74 fiscal year)

1) PROPERTY TAX: \$12.25 per \$100 assessed value (assessed value is 25% of full cash value as determined by the Assessor). The net secured assessed taxable roll in the City and County of San Francisco for 1973/74 is \$2,183,825,992

PERSONAL PROPERTY AND INVENTORY TAX (Unsecured property): \$12.59 per \$100. The rate is always the previous year's property tax rate. The net unsecured assessed taxable roll for 1973/74 is \$274,757,354.

The allocation of property tax collected for the

1973/74 tax years is as follows:

C: 10			
City and Coun	ty Purposes	220	\$ 6.95
San Francisco	Unified School	District	4.02
· Bay Area Kapi	d Transit Distri	ct	63
San Francisco	Community Co	llege District	.65
Bay Area Air I	Pollution Contro	l District	.02
T	TAL TAX RA	A TO THE REAL PROPERTY OF THE PARTY OF THE P	\$12.25

2) RETAIL SALES TAX (Sales and Use Tax) 4% rate is collected for the state, 1% for the county and 1/2% for the Bay Area Rapid Transit District, totaling 51/276 The state share of the sales tax is scheduled to increase to 5% on April 1, 1974, making a total sales tax for San Francisco of 61/2%. Groceries, gasoline, prescribed medicine, newspapers, periodicals, and public utilities are not subject to the sales tax

3) Personal Income Tax: 1% to 11% on net income on a graduated scale. STATE DISABILITY INSURANCE: 1% on net income up to

a maximum of \$74 per year for State disability insur-

ance benefits.

4) PAYROLL TAX: 1% Flat Rate tax levied against all firms. Firms can allocate employee time based upon work performed in San Francisco versus work performed outside the city.


BUSINESS LICENSE GROSS RECEIPTS TAX: \$.80 per \$1,000 wholesalers and manufacturers (with a minimum tax of \$16.00 per year); \$1.00 per \$1,000 for retailers (minimum of \$15.00 per year); and \$2.00 per \$1000 for professionals and others (\$24.00 mini-

The firm pays only the higher of the above two taxes.

UTILITY USERS TAX: 5%.

6) COMMERCIAL OFF-STREET PARKING TAX: 107

7) HOTEL ROOM TAX: 5%.



Licenses

When a person takes a job in California he is automatically considered a resident and must obtain a California driver's license immediately. However, he may operate passenger car without registering it in California until his previous home state registration expires, but it is advisable check with the local branch of the California Dependent of Motor Vehicles within 30 days as to the period of registration.

For detailed information concerning driver's licenses and registration of automobiles, motorcycles, mini-bil motor scooters, passenger car trailers, trailer coaches mobile homes and motorboats, get in touch with the

California State Department of Motor Vchic 1377 Fell Street San Francisco 94117



Voting

To vote in California a person must be 18 years of and registered. A new resident of San Francisco may ister immediately. Phone the Registrar of Voters at City Hall, 558-6161, for detailed information.

Cost of Living

One answer to how much it costs to live in San as compared with other cities is the U. S. Department Labor publication "Autumn 1972 Urban Family Band Comparative Indexes for Selected Urban Areas leased June 15, 1973). The U. S. averages for a four range from \$7,386 a year at the lower level to be at the intermediate level, and \$16,558 at the highest In San Francisco, these budgets were \$3,201, \$12.15 str,897 respectively. Comparisons with other urbat ters are covered in the report available from the Department of Labor, 450 Golden Gate Avenue 36107. San Francisco 94102.

The Consumer Price Index (CPI) below is seriously below in the location have changed as than in others. The base reference period increase in prices since the base period increase in prices since the base period in mind that this is not to be used to measure the location costs are higher or lower in one area than

		Base	Base Year 1967 = 100	57 = 100				
	U.S.	Boston	Boston Chicago Houston		Long Beach		Phila:	S. F.
Il Items	136.6	138.7	135.7	136.2	132.3	143.1	139.4	134.5
00d	148.4	147.9	151.1	151.8	×141.9	152.1	149.5	144.9
iousing	138.1	143.6	131.2	136.9	135.4	146.8	142.2	139.3
pparci and Upkeep	129.6	131.9	. 127.6	135.8	125.0	129.8	127.7	128.8
Tealth and Recreation	132.1	132.4	133.2	104.2 126.8	124.1	136.4	128.3	123.7
(Note: All figures are for October, 1973 except for San Francisco-Oakland which is September 1973)	October,	1973 exc	ept for Sa	" Francisc	o-Oaklan	d which is	Scalembe	1973)

オルンはなり

Transportation

San Francisco's street railway system, municipally amad and operated, is outstanding in efficiency and the street cars, trolley because the consists of a combination of street-cars, trolley because and cable cars, and a single fare of 25¢ with transfer privileges blankets the entire city. Correct fare is a operators are not equipped to make change. The three cable car lines have been made a national monutary cable car lines have been made a national monutary. Call the San Francisco Municipal Railway, 949 made and schedules. In addition to the municipal transfer and schedules. In addition to the municipal transfer and schedules are number of taxicab and rental car oder their services in the area.

in the Bay Area during rush hours, and less other times. There is both helicopter and ferry between San Francisco and various Bay Area commenced the most advanced mass transit system available to some in operation.

many commercial airlines. Many and international airlines offer passes of the countries. San Francisco Interdes south of San Francisco on the one of the world's leading air aport of call for over 40 steam-

San Francisco historically has been a communications "gateway" city. All trans-Pacific traffic and communications with the Pacific Coast countries of Latin America are channeled through the Bay Area. Headquartered in San Francisco is Pacific Telephone as well as regional offices of AT&T, ITT, RCA and Western Union Telegraph Company.

The broadcast industry in the Bay Area includes over 60 radio stations with more than 20 of these located in San Francisco. The city's television stations number 7 including three network stations and one non-commercial

San Francisco Newspapers

San Francisco Chronicle (morning) 860 Howard, San Francisco 94103

San Francisco Examiner (evening) 860 Howard, San Francisco 94103

San Francisco Chronicle-Examiner (Sunday)

Wall Street Journal (morning, Monday-Friday) 220 Battery Street, San Francisco 94111

Daily Commercial News (morning, Monday-Friday) 125 12th Street, San Francisco 94103

Finance

San Francisco is a world center of finance, and financial capital of the Western-United States: The city is headquarters of the 12th Federal Reserve District, the Pacific Coast Stock Exchange and four of the nation's largest banks. Over 650 insurance carriers, agents and brokers offer insurance of all kinds. The 40 commercial, industrial and savings banks and 25 savings and loan associations in San Francisco-have many branches conveniently located throughout the area.

For purposes of credit transfer, address of Credit Bureau Metro, Inc., is 583 Market Street, San Francisco 94103, phone 362-7100. Or ask your present banker to recommend a correspondent bank and to assist you with the transfer of your funds and establishment of credit in the

Manufacturing

San Francisco is the pulse of a vast industrial body that ashions products for the world - manufactured goods, ood, timber and mineral products, all find passage through se city as through a giant funnel. The manufacturing inustry in San Francisco comprises 10% of its total employent force. Food products, printing and publishing, and sparel products are the major manufacturing activities



Retail Trade

Employment in retail trade in San Francisco, totaling about 54,600 persons in 1973, is among the larger occupational groups. During the first three quarters of 1973 taxable retail sales through the City's 8268 outlets totaled \$1,193,749,000.

Domestic and World Trade

Concentrated in San Francisco are tremendous regional supply bases, forming a veritable production and buying center strategically equipped for exchange of goods and services. Over \$6 billion in goods are sold by San Francisco's 3,000 wholesalers each year. San Francisco is the leading world trade center of the Western United States. and the Nation's "Gateway to the Pacific." Exports and imports passing through customs total approximately \$3.6-

Water Commerce

One of the world's great seaport cities, San Francisco is the port of call for 45 steamship lines sailing to more than 300 ports around the world. San Francisco is the home for most U. S. steamship lines serving the West Coast including some of the nation's largest passenger liners.

Mining Capital

San Francisco is the center from which mining enterprises not only in California but all over the world are directed. Here are located the home offices of mining companies operating elsewhere in North America, in Central and South America, Europe, New Guinea and the Philippines. Here also are located internationally known mining machinery and equipment manufacturers and distributors and world-renowned mining engineers.

Agriculture

San Francisco is on the median line of the Pacific Coast agricultural output and the hub of the northern California area which contains 70% of the farms, 72% of the California farm acreage and comprises five of the richest agricultural valleys in California. Some 40 state and federal agencies, sales and financial institutions, headquarters of other related industries, research laboratories and export offices - all necessary to the wide distribution of the agricultural products - are found in San Francisco.

Recreation

Generously provided and well distributed are over 150 public recreation and park units covering 5,000 acres. Golden Gate Park is described below. Storyland and the Fleishhacker Pool and Playfield, fronting on the Pacific Ocean, and the San Francisco Zoological Garden are close by Golden Gate Park. About 80 playgrounds and recreational centers are individually supervised. Included in these facilities are outdoor and indoor swimming pools, tennis courts, regulation baseball and softball diamonds, putting greens, golf courses, bowling greens and a yacht.

Golden Gate Park

This 1017.40 acre park, largest man-made park in the rld. was a sandy wasteland until reclaimed by John McLaren beginning in 1887. There are 15 miles of drives, 10 miles of bridle paths, 5 miles of bicycle paths and 27 miles of trails. In addition to the Japanese Tea Garden, it is the Home of the California Academy of Sciences, the de Young Museum, Steinhart Aquarium, Strybing Aboretum, Morrison Planetarium, Hall of Flowers, a Conservatory, Kezar Stadium, Golden Gate Park Stadium, several lakes, a golf course and buffalo pens.

National and State Parks

Located in California are four national parks, with total area of 2,666 square miles. In order of their size they are: Yosemite, Kings Canyon, Sequoia and Lassen, Volcanic National Parks. Yosemite, 183 miles east of San Francisco, draws the largest crowds of those listed above. with over a million visitors annually. There are also eight national monuments covering about 3,713 square miles in California. In order of their size, they are: Death Valley Joshua Tree, Lava Beds, Channel Islands, Pinnacles, Devils Postpile, Muir Woods, and Cabrillo. Closest of these to San Francisco is Muir Woods, a magnificent stand of Redwood trees located about 16 miles north in Marin County

California's State Park System now has over 160 parks. beaches and campgrounds, with a total of over 1,100 square miles. Most famous of these is Squaw Valley, site of

the VIII Winter Olympic Games in 1960. and the same


Bridges

San Francisco Bay, with its 450 square miles of land locked harbor, has eight major highway bridges including four of the world's greatest steel bridges and two railroad bridges.

The Golden Gate Bridge, completed in 1937, has a span of 4,200 feet between towers which support the cables which in turn support the floor of the bridge. At midspan

it is 220 feet above the water.

The San Francisco-Oakland Bay Bridge, built in two sectors and bisected by Yerba Buena Island, is the longer steel bridge in the world - 23,000 feet long. This bridge was opened in 1936, and today has an average traffic load of nearly 178,000 vehicles daily compared to about 86.000 daily over the Golden Gate. It is a combination susp sion and cantilever span.



Professional Sports

The San Francisco area has always been a sports-minded haven. For information about professional sports in the San Francisco area, please write directly to the following addresses:

Bay Bombers International Roller Derby League 10343 Edes Ave., Oakland

Oakland Athletics American Baseball League Oakland Coliseum, Oakland

Oakland Raiders American Football League 7811 Oakport, Oakland

California Golden Seals National Hockey League 303 Hegenberger Road, Oakland

San Francisco 49'ers National Football League 1255 Post Street, San Francisco

San Francisco-Giants National Baseball League Candlestick Park, San Francisco

Colden State Warriors National Basketball League 556 Golden Gate Ave., San Francisco?

Culture

The cosmopolitan character of San Francisco is portraved by many diversified events which take place daily. The citizen or visitor may find educational opportunities of interest such as lectures, concerts, readings, recitals, special exhibits of drawings, painting, sculpture, and other worlds of art. Three public art galleries and several semipublic galleries offer exhibits and collections of national and international fame. The M. H. de Young Memorial Museum, the San Francisco Museum of Art and the Califorms Palace of the Legion of Honor, attract hundreds of thousands of visitors annually.

The San Francisco Public Library in the Civic Center has 27 branch libraries and two bookmobiles. In addition to the usual books and periodicals, the library offers recwith films and paintings for loan, and has facilities for the blind and children's programs. Hours at the main sheary are from 9 a.m. to 9 p.m. Monday through Friday, and from 9 a.m. to 6 p.m. on Saturday. Phone 558-3191

or information.

a addition to the public library the city has nearly a

private and special libraries.

The Civic Auditorium has a seating capacity of 8,416 and a word for conventions and a variety of events. The 3 se Memorial Opera House and the War Memorial Buildand provide a home for opera, the symphony orchestra. and a permanent war relics museum. The Civic Opera Have has a scating capacity of 3,285.



Chinatown

San Francisco is home for the largest Chinese Community outside Asia. Most of the city's 58,696 Chinese live near Chinatown's center along Grant Avenue, between Bush and Broadway Streets. Chinatown is the commercial center for Chinese-Americans all over North America. Located here are large numbers of shopkeepers, salesmen, art dealers, and food stores which import substantial quantities of goods from Hong Kong and other Asian countries. Here, too, are hundreds of Chinese restaurants. (Note: For further information, write to the Chinese Chamber of Commerce, 730 Sacramento St., San Francisco 94108.)

Japanese Cultural and Trade Center

The Iapanese Cultural and Trade Center provides a focal point for the Bay Area's 51,228 Japanese Americans. Of these 11,705 live in San Francisco. The Center's shopping arcade spreads out over three blocks and is filled with authentic Japanese shops. The \$15 million complex also houses the 15-story Miyako Hotel and a Japanese Kabuki Theater-Restaurant and Hot Springs.

(Note: For jurther information, write to the Japanese Chamber of Commerce, World Trade Center, Room 137, San Francisco 94111, or the Japanese Cultural and Trade Center, 1732 Post St., San Francisco 941 15.)

Religion and Social


San Francisco has approximately 550 churches representing many denominations. The congregations of the churches include people of many nationalities - English, German, Italian, Scandinavian, French, Spanish, Russian, Chinese, etc. Contact the following organizations for further information:

San Francisco Council of Churches 942 Market St., S. F. 94102 Catholic Information Center 121 Golden Gate Ave., S. F. 94102 Jewish Community Relations Council 583 Market St., S. F. 94103

We wish to express our appreciation to United Van Lines for permitting the use of sections of their publica-tion "Bette Malone Presents FACTS about San Francisco, California."

Premared by the Research and Public Information Departments of the Greater San Francisco Chamber of Commerce. 165 California St. 5 F. 94104.





SAN FRANCISCO BAY AREA STATISTICS

Temperature **Relative Humidity** Mean Mean Pacific Standard Time City or The Climate of the **Reporting Station** Maximum Minimum 10:00 A.M. 5:00 P.M. County Mean San Francisco Bay Area 66.0F Alameda Oakland 57.5F 48.0F 72% 66% 17.9 Contra Costa Martinez 59.2 71.3 47.5 N.R. N.R. 17.4 Marin San Rafael 59.0 70.6 N.R. 37.C 47.4 N.R. Napa Napa 58.3 70.6 45.0 N.R. N.R. 22.4 San Francisco San Francisco 56.8 62.6 50.5 68% 61% 20.7 San Mateo **Redwood City** 58.7 70.7 46.6 N.R. N.R. 19.2 Santa Clara San Jose 59.4 70.1 47.1 N.R. N.R. 13.1 60.3 Fairfield 74.1 N.R. Solano 46.4 N.R. 20.€

Santa Rosa

N.R. - Not reported.

Sonoma

Note: Airport data except for San Francisco. Humidity data for period of record
1964. Mean temperature and precipitation are based on standard 30-yea
1931 to 1960.

42.4

N.R.

N.R.

29.2

71.5

Historical Population
Trends, 1920-1972
(San Francisco Bay Area Compared with Other Geographical Regions of California)

County	Census January 1 1920	Census April 1, 1930	Census April 1, 1940	Census April 1, 1950	Census April 1, 1960	Census* April 1, 1970	1 1
Alameda	344,177	474,883	513,011	740,315	908,209	1,073,184	1
Contra Costa	53,889	78,608	100,450	298,984	409,030	558,389	
Marin	27,342	41,648.	52,907	85,619	146,820	206,038	
Napa	20,678	22,897	28,503	46,603	65,890	79,140	Ñ
San Francisco	506,676	634,394	634,536	775,357	740,316	715,674	
San Mateo	36,781	77,405	111,782	235,659	444,387	556,234	Se.
Santa Clara	100,676	145,118	174,949	290,547	642,315	1,064,714	1
Solano	40,602	40,834	49,118	104,833	die i	169,941	美
Sonoma , Marie Control of the Contro	52,090	62,222	69,052	103,405	4147,375	204,885	
San Francisco Bay 9-County Area	1,182,911	1,578,009	1,734,308	2,681,322	3,638,939	4,628,199	44
San Francisco-Oakland SMSA	968,865	1,306,938	1,412,686	2,135,934	2,135,934	3,109,519	:
Vallejo-Napa SMSA	61,280	63,731	77,621	151,436	200,487	249,081	
Northern Coastal 16-County Area	1,315,845	1,756,101	1,950,279	3,022,378	4,124,413	5,205,207	
Southern California 10-County Area	1,375,974	2,968,963	3,713,234	5,715,324	9,118,422	11,789,968	Ľ
Central Valley 17-County Area	636,191	828,481	1,075,921	1,656,974	2,243,880	2,674,709	:
Mountain 15-County Area	98,849	120,706	167,953	191,547	230,489	283,250	
California Total	3,426,859	5,674,251	6,907,387	10,586,223	15,717,204	19,953,134	2

57.6

Parts of Lake and Sonoma annexed to Mendocino and parts of Mendocino annexed to Lake and Sonoma

Employment in the San Francisco Bay Area, 1960-1970

學科科學的學術學可以			1.000	A CANAL	Numerical	Change	Percen
Industry	1960	1965	1969	1970P	1960-70	1969-70	1960-7
Agriculture, Forestry, Fisheries and Mining	57,500	46,500	41,000	36,900	- 20,600	- 4,100	-35.8
Contract Construction	94,200	103,300	102,300	100,000	+ 5,800	-2,300	+6.2
Manufacturing	292,100	311,800	366,400	347,800	+ 55,700	-18,600	+19.1
Transportation, Communications and Utilities	121,600	131,000	164,000	163,200	+ 41,600	800	+34.2
Wholesale and Retail Trade	305,600	346,900	404,800	414,700	+109,100	+ 9,900	+35.7
Finance, Insurance and Real Estate	. 87,100	105,700	124,200	. 127,100	+ 40,000	+ 2,900	+45.9
Services	260,800	339,300	413,000	425,200	+164,400	+12,200	+63.0
Government	233,500	291,200	365,900	370,500	+137,000	+ 4,600	+58.7
Total All Industries	1,452,400	1,675,700	1,981,600	1,985,400	+533,000	+ 3,800	+36.7



PLEASE NOTE: For further information on the San Francisco market, area facilities, real estate and office space availability, or for business relocation, development, expansion or any other information, contact the Economic Development Department of the Greater San Francisco Chamber of Commerce, 400 Montgomery Street, San Francisco, California 94104

Telephone: (415) 392-4511

^{*}Final 1970 Census data.

4	County	Wages and Salaries	Other Labor Income	Proprieto Income	rs' Property Income	Transfer Payments	Total	Increase, 1970-71 Amount	Percent
Personal Income by County and Source, Northern	Alameda	\$ 3,678,727	\$ 212,814	\$ 334,342	\$ 757,546	\$ 662,072	\$ 5,645,501	\$ 357,165	5.3
Coastal California, 1971	Contra Costa	1,557,885	94,057	192,469	317,950	255,033	2,417,394	181,836	8.1
(in Thousands of Dollars)	Del Norte	33,698	1,954	5,283	5,128	9,503	55,566	5,575	11.2 .
(III Thousanes of Dunais)	Humboldt	239,795	14,686	31,093	49,951	56,779	392,304	39,955	11.3
	Lake	25,051	1,225	9,524	16,814	20,067	72,681	13,699	23.2
	Marin	648,559	34,746	120,532	199,394	95,240	1,098,471	81,652	8.0
	Mendocino	104,514	5,731	21,650	24,306	32,155	188,356	9,866	5.5
	Monterey >	690,750	30,932	139,355	167,341	123,841	1,152,219	89,986	8.5
	Napa	175,070	8,790	. 28,816	47,646	47,367	307,689	23,846	8.4
	San Benito	36,182	1,821	12,950	15,345	9,098	75,396	6,954	10.2
. 7. 5 a 77 c. c	San Francisco	2,811,439	173,568	322,547	1,037,496	641,618	4,986,668	247,821	5.2
	San Mateo	2,240,081	155,686	257,185	490,419	255,818"	3,399,189	160,516	5.0
	Santa Clara	3,427,497	230,435	299,659	629,830	527,915	5,115,336	345,906	7.3
	Santa Cruz	245,455	13,842	65,113	113,407	87,833	525,650	46,218	9.6
	Solano	508,044	13,178	43,935	64,425	89,603	719,185	38,172	5.6
	Sonoma	405,235	22,647	79,510	161,116	135,140	803,648	86,073	12.0
	16-County Area	\$16,827,982	\$1,016,112	\$1,963,963	\$ 4,098,114	\$ 3,049,082	\$26,955,253	\$1,735,240	6.9
	San Francisco Bay		E1 1. 10 1 .						
	9-County Area	15,452,537	945,921	1,678,995	3,705,822	2,709,806	24,493,081	1,522,987	6.6
	San Francisco-			2,010,000	AN INCOME	Consultation of the	THE COURT		1 6000
		Strain of the st		43.7. FEMALE		44.5			
	Oaldand SMSA*	10,936,691	670,871	1,227,075	2,802,805	1,909,781	17,547,223	1,028,990	6.2
	California Total	\$58,971,000	\$3,541,000	\$7,034,000	\$12,964,000	\$11,608,000	\$94,118,000	\$5,255,000	5.9
	*Alameda, Contra C	Costa, Marin Sar	n Francisco a	nd San Mateo	counties.	4500000	11.05	CHALL.	1 1918

Annual and Fourth Quarter
Taxable Retail Sales, Northern
Coastal California, 1970 and 1971
(In Thousands of Dollars)

September ..

	Annual Tot	als "A	Sill, tir.	Fourth Quarter Totals				
	13 65 A		1970-197	1 Increase		Water Bridge	1970-197	1 Increase
County	1970	1971 つけ	F' Amount	Percent 2	1970	1971	Amount	Percent
Alameda	\$ 1,493,421	\$ 1,622,266	\$ 128,845	8.6	\$ 401,153	\$ 449,339	48,186	12.0
Contra Costa	722,612	822,621	100,009	13.8	205,364	242,961	37,597	18.3
Del Norte	18,165	21,880	3,715	20.5	4,533	5,469	936	20.6
Humboldt .	132,658	151,414	18,756	14.1	33,595	41,569	7,974	23.7
Lake	23,523	26,749	. 3,226	.13.7	5,645	6,845	1,200	21.3
Marin	282,021	312,104	30,083	10.7	77,720	88,101	10,381	13.4
Mendocino	68,989	81,046	12,057	17.5	17,778	21,040	3,262	18.3
Monterey .	318,158	359,884	41,726	13.1	84,800	100,146	15,346	18.1
Napa	97,054	111,103	14,049	14.5	25,422	30,387	4,965	19.5
San Benito	17,830	19,611	1,781	10.0	4,717	5,497	780	16.5
San Francisco	1,382,457	1,422,409	39,952	2.9	359,678	385,732	26,054	7.2
San Mateo	769,764	864,646	94,882	12.3	213,135	253,587	40,452	19.0
Santa Clara	1,529,752	1,741,021	211,269	13.8	418,220	492,985	74,765	17.9
Santa Cruz	173,249	205,105	31,856	18.4	45,998	58,738	12,740	27.7
Solano	205,847	229,851		11.7	56,280	64,272	7,992	14.2
Sonoma -	285,482	335,682	50,200	17.6	76,826	94,608	17,782	23.1
Northern Coastal 16-County Area	\$ 7,520,982	\$ 8,327,392	\$ 806,410	10.7	\$2,030,864	\$2,341,276	\$ 310,412	15.3
San Francisco Bay 9-County Area	6,768,410	7,461,703	693,293	10.2	1,833,798	2,101,972	268,174	14.6
San Francisco- Oakland SMSA*	4,650,275	5,044,046	393,771	8.5	1,257,050	1,419,720	162,670	12.9
California Total	\$28,698,722	\$31,496,134	\$2,797,412	9.7	\$7,841,075	\$8,936,079	\$1,095,004	14.0

Alameda, Contra Costa, Marin, San Francisco and San Mateo counties.

6

1972 Taxable Retail Sales, Northern Goastal Gounties (in Thousands of Dollars).

	Toyobla Do	hail Cales	% inc	
County	Taxable Ra	Excluding Service Stations	Total	Excludin Service Stations
Alameda	\$1,851,717	\$1,756,582	14.1	10.1
Contra Costa	945,819	839,531	15.0	-8.5
Del Norte	26,012	22,865	22.8	16.1
Humboldt	182,026	164,142	20.2	13.8
Lake	31,092	27,874	16.2	9.4
Marin	366,278	346,609	17.4	12.9
Mendocino	98,794	89,570	21.9	15.2
Monterey	435,299	395,434	21.0	13.1
Napa	128,698	120,429	15.8	10.7
San Benito	23,919	21,211	22.0	13.3
San Francisco	1,528,302	1,478,941	7.4	5.1
San Mateo	1,021,449	959,374	18.1	13.4
Santa Clara	2,058,337	1,948,361	18.2	13.8
Santa Cruz	248,009	233,925	20.9	16.4
Solano ·	265,368	- 243,773	15.5	28 .
Sonoma	408,019	380,744	21.5	16.1
Northern Coastal				
16-County Area	\$9,619,138	\$8,929,425	15.5	9.7

Cost Estimates for Urban Family of Four*, Autumn 1972, Higher Budget

	Total Budget	Total Consumption	Food	Housingt	Trans‡	Clothing	Personal	Medical Care	Other Family Consumption	Other Items#	Social Security and Disability Payments	Personal Income Taxes
Atlanta	\$14,908	\$11,460	\$3,264	\$3,439	\$1,225	\$1,381	\$375	\$619	\$1,157	\$ 917	\$468	\$2,063
Chicago	17,161	13,064	3,422	4,471	1,424	1,459	386	687	1,215	997	468	2.632
Denver	15,876	12,003	3,258	3,889	1,188	1,525	362	633	1,138	944	468	2,451
Houston	14,695	11,551	3,281	3,446	1,233	1,354	375	703	1.159	922	468	1,754
Los Angeles	17,107	12,934	3,348	4,494	1,325	1,421 8	3.374:3	803	1.133	991	548	2.634 aib.ha
New York	20,165	14,667	3,940	5,475	1,396	1,450 4	379	719	1,308	1.077	488	3.933
San Diego	16,318	12,391	3,221	4,319	1,217	1,384	353	764	1.133	964	548	2,415
San Francisco	17,897	13,458	3,480	4,747		1,499	42I	752	1,199	1.017	548	2.874
Seattle	16,118	12,613	3,488	4,237	1,205		374	705	1,178	975	468	2,062

Cost Estimates for Urban Family of Four*, Autumn 1972, Intermediate Budget

	Total Budget	Total Consumption	Food	Housing† Trans‡	Clothing	Personal	Medical Care	Other Family Consumption	Other Items#	Social Security and Disability Payments	Personal Income Taxes
Atlanta	\$10,430	\$8,346	\$2,139	\$2,302 \$ 972	\$ 929	\$267	\$595	\$722	\$553	\$468	\$1,063
Chicago	11,964	9,480	2,679	3,093	996	280	663	742	593	468	1,423
Denver	10,996	8,702	2,507	2,605 969	1,085	253	608	675	566	468	1,260
Houston	10,270	8,298	2,086	2,224 974	908	267	674	697	551	468	953
Los Angeles	11,534	9,149	2,576	2,862 1,047	995	253	769	675	581	548	1,256
New York	13,179	10,283	3,085	3,543 \$1,104	975	263	689	793	621	488	1,787
San Diego	11,395	9,033	2,677	2,709 1,010	977	- 255	729	676	577	548	1,237
San Francisco	12,324	9,761	2,681	3,236 1,059	1,055	294	718	718	. 603	548	1,412
Seattle	11,405	9,222	2,744	2,813 998	1,008	269	680	710	584	548	1,131

Cost Estimates for Urban Family of Four*, Autumn 1972, Lower Budget

	Total Budget	Total Consumption	Food	Housing	Trans‡	Clothing	Personal	Medical Care	Other Family Consumption	Other Items#	Social Security and Disability Payments	Persona Taxes	al Income
Atlanta	\$6,923	\$5,760	\$1,955	\$1,461	\$675	\$641	\$203	\$590	\$404	\$356	\$359	\$448	2.1380
Chicago	7,685	6,281	2,116	1,630	868 .	688	214	662	409	371	400	633	
Denver.	7.084	5,841	1,988	1,395	698	785	188	603	361	358	369	516	
Houston	6,830	5,707	1,957	1,357	674 -	625	203	671	380	354	354	415	
Los Argeles	7,829	6,403	2,043	1,729	775	725	199	767	369	375	484	567	
New York	7.841	6,353	2,298	1,598	791	674	196	687	428	374	427	687	
San Diego	7.829	6,403	2,043	1,729	743	707	194	723	362	368	465	518	
San Francisco	8.201	6,679	2,109	1,912	821	761	216	714	392	383	506°	633	
Seattle '	7,676	6,359	2,163	. 1,664	745	733	201	656	386	374	400	543	

Note: Detail may not add to total due to rounding.

^{*}The family consists of an employed husband, age 38, a wife not employed outside the home, an 8 year old girl, and a 13 year old boy.

Housing includes shelter, household operations, house furnishings, and lodging out of home city.

[‡]All families were assumed to be automobile owners.

[#] includes allowances for gifts and contributions, life insurance, and occupational expenses.

SAN FRANCISCO BAY AREA STATISTICS

Total Valuation of 1970	County	Singles	Multiples	Total New Residential	Alterations and Additions	Total Residential
Residential Construction in	Alameda ·	\$ 88,687	\$ 72,874	\$161,561	\$ 17,281	\$178,842
he San Francisco Bay Area	Contra Costa	48,831	49,961	98,792	9,142	107,934
In Thousands of Dollars)	Marin	25,691	6,262	31,953	4,508	36,461
ill industries of Donais)	Napa	10,191	3,823	14,014	1,396	15,410
	San Francisco	4,657	28,612	33,269	16,978	50,247
	San Mateo	32,815	46,241	79,056	10,067	89,123
	Santa Clara	135,981	127,252	263,233	11,995	275,228
	Solano	13,606	8,897	22,503	1,376	23,879
	Sonoma Santa Control	34,871	10,846	45,717	3,264	48,981
	San Francisco Bay 9-County Area	\$395,330	\$354,768	\$750,098	\$ 76,007	\$826,105
	San Francisco-Dakland SMSA-	200,681	203,950	404,631	57,976	_ 462,607
	-Vallejo-Napa SMSA	23,797	12,720	36,517	2,772	39,289
and the second second second second	Northern Coastal 16-County Area	\$440,778	\$375,230	\$816,008	\$ 83,697	\$899,705

Residential Valuation by County, December, 1972 (Valuation in Thousands of Dollars)

County	Singles	Multiples	New Residential	Alterations and Additions	Total Residential
Alameda - 1990 1990 1990	\$105,960	\$104.038	\$209.998	\$21,159	\$231,157
Contra Costa	143,822	48,257	192,079	9.254	201,333
Marin Marin	38,411	33,209	71,620	5,615	77,2351
Napa	13,101.3	1,132	14,233	764	14,997
San Francisco	6,358	84,030	90,388	15,281	105,669
San Mateo	87,301	75,734	162,035	11,382	174,4173
Santa Clara	211,697	63,951	275,648	12,596	288,244
Solano	43,386	10,255	53,641	2,023	55,664
Sonoma	70,562	24,263	94,825	4,825	99,093
San Francisco Bay 9-County Area	\$720,598	\$444,869	\$1,165,467	\$82,342	\$1,247,809

10

Number of Deeds* Recorded in the San Francisco Bay Area

County or both and the order	1966	1967	1968	1969 1970	1972
Alameda of Anglas Parks, and performs	30,826	29,897	33,000	31,999	38,683 1
Contra Costa	20,414	21,138	. 22,839	21,740 19,787	27,638:
Marin	7,838	8,969	7,510	8,827 7,965	12,296
Napa	3,653	2,783	3,216	3,732 3,306	4,637
San Francisco	12,774	11,558	17,498	11,397 10,526	14,974
San Mateo	18,059	17,829	19,088	17,138 15,610	23,374
Santa Clara	34,743	37,581	41,870	39,206 36,488	50,282
Solano	5,156	3,305	3,407	5,320 5,444	7,522
Sonoma	10,990	9,575	10,334	11,649 (11,670	16,561
San Francisco Bay 9-County Area	144,453	142,535	158,762	151,008 140,217	195,965

^{*}The figures shown are intended to provide a measurement of the number of real estate sales in the various counties. Where possible, deeds which do not relate to property transfers are excluded.

Dollar Volume of Real Estate
Loans Recorded† in the
San Francisco Bay Area
(in Thousands of Dollars)

County	1966	1967	1968	1969*	1970*	1972
Alameda	\$676,032	\$645,577	\$625,086	\$676,326	\$754,478	\$1,160,843
Contra Costa	394,877	515,511	439,925	412,292	438,875	987,165
Marin	167,244	200,367	185,509	136,308	193,178	407,726
Napa	61,514	48,381	56,746	39,832	55,085	105,106
San Francisco	372,566	420,393	484,108	358,860	418,341	834,738
San Mateo	400,578	441,180	463,859	438,287	489,631	1,115,161
Santa Clara	709,641	842,509	872,249	996,627	733,308	1,364,252
Solano .	75,243	113,212	82,121	77,163	91,096	171,712
Sonoma	127,703	108,404	122,685	163,052	177,021	368,184

fincludes both new and renewal loans; both trust deeds and mortgages.

^{*}Estimate by the Economic Research Division, Security Pacific National Bank.

: Tiai

3,681 7,638 2,296 4,637 4,974 3,374 0,282 7,522 5,561 5,965

International Trade in the San Francisco Customs District by Leading Countries (In Millions of Dollars)

1969		Impor	%al		
Rank	Country of Origin	1967	1968	1969	196
1	Japan	\$225.8	\$ 348.5	\$ 409.8	33.0
2 .	West Germany	66.0	93.7	111.8	9.0
3 .	Hong Kong	49.3	61.6	78.6 .	6.3
4	Philippines	47.7	60.1	55.2	4.4
5	Canada .	44.9	44.1	54.6	4.4
6	United Kingdom	42.6	46.2	49.9	. 4.0
7	Brazil	33.9	43.8	41.4	3.3
8	Australia -	19.7	23.5	31.2	25
9	Italy (1) Italy	15.3	21.9	26.9	2.2
10	Peru :	13.3	13.8	24.6	2.0
11	Taiwan	8.9	16.3	24.5	
12	Indonesia	25.5	19.9	24.4	20
13	France	13.8	14.5	18.7	1.5
14	Republic of Korea	4.4	11.7	18.0	1.4
15	Colombia	21.6	16.5	17.3	1.4
16	New Zealand and Western Samoa	10.0	12.5	16.2	L
17 A	Malaysia	8.8	10.1.	14.6	. 12
18	Bolivia	12.7	16.3	14.4	.12
19	Sweden	12.2	132	13.2	LI
20:	Venezuela	16.3	9.3	12.2	1.0
21	Belgium and Luxembourg	5.6	7.6	3 1 11.7	0.5
22	Mexico	8.2	10.4	9.5	. 0.8
23	Denmark	5.4	5.9	9.0	0.7
24	Netherlands	3.7	10.4	8.8	0.7
25	India	5.4	7.9	8.5	0.7
	Total, 25 Countries	\$721.0	\$ 939.7	\$1,105.1	89.0
	Total, All Countries	\$849.5	\$1,063.3	\$1,241.5	100.0

1969 (4)(4)	Expor	Exports*				
Rank & Country of Destination	1967	1968	1969	% el		
I! Japan	\$ 416.7	\$ 444.4	\$ 681.2	36.7		
2 Australia	108.7	115.0	122 161.2	8.7		
3 Republic of Korea	64.9	97.9	132.1	7.1		
4. Philippines	79.3	85.9	105.2	5.7		
5 Hong Kong	67.2	65.8	98.6	5.3		
6 United Kingdom	40.4	35.4	73.6	4.0		
7 West Germany	37.7	39.5	51.1	2.8		
8 South Vietnam	60.8	37.9	49.5	21		
9: Singapore	18.1	24.0	40.7	. 21		
10 Taiwan	23.5	34.3	38.1	2.1		
11 Thailand	44.1	41.6	37.0	2.0		
12. India	42.3	21.6	35.0	LS		
13 Netherlands	16.6	22.0	29.1	1.6		
14 Nansei and Nanpo Islands	24.6	25.6	23.8	1.3		
15 New Zealand and Western Samoa	12.4	13.8	20.8	LI		
16 Belgium and Luxembourg	13.4	11.5	19.7	1.1		
17 Italy	17.4	19.0	19.5	1.0		
18 France	13.0	9.6	17.5	. 0.9		
19 Sweden	. 11.5	11.0	16.3	0.9		
20 Switzerland	9.7	6.9	13.4	0.7		
21 Canada	6.3	8.4	12.4	0.7		
22 Chile	. 7.3	8.5	11.9	0.6		
23 Venezuela	10.0	9.8	10.7	0.6		
24 Indonesia	3.9	7.3	10.4	- 0.6		
25 Peru	7.9	6.7	9.7	0.5		
Total, 25 Countries	\$1,157.7	\$1,203.4	\$1,718.5	92.5		
Total, All Countries	\$1,268.5	\$1,320.0	. \$1,857.7	100.0		

^{*}By all methods of transportation.

Detail may not add to total due to rounding.

13	Japan	\$578,436,673	Peru	\$14,975,378
1.0	Germany	181,111,104	Iran · .	14,726,851
mports from the	Hong Kong	103,412,008	Bahamas	14,557,553
San Francisco (Region 28),	Taiwan	90,947,540	Belgium-Luxemburg	14,326,177
1972	Singapore	73,166,903	Malaysia	13,665,984
	Phillipines	67,434,935	Switzerland	11,742,301
	Great Britain	65,234,558	. India	11,106,748
All the second s	Korea	60,922,228	Holland	10,616,882
	Canada	54,255,498	Spain	9,124,136
	Australia Australia	40,703,360	Denmark	9,054,799
	France France	38,035,190	Mexico	8,885,193
	Brazil .	37,338,600	Portugal	The section of the se
	Italy 11	35,941,949	Guatemala	5,754,105
		23,861,507	El Salvador	5,692,146
	the state of the s	20,543,165	Costa Rica	4,623,617
	New Zealand	17,107,057	Nicaragua	1,930,346
	NOTE: Puerto Rico and	U.S. possessions are not shown.		
Exports from the	Japan	\$645,999,731	Malaysia	\$12,220,45
San Francisco (Region 28),	Australia	144,977,253	Venezuela	10,967,32

Japan	\$645,999,731	Malaysia	\$12,220,455
Australia	144,977,253	Venezuela	10,967,321
North Korea	120,381,040	India	10,391,829
Singapore 1	109,185,249	Switzerland	9,870,419
Taiwan	98,720,580	French Pacific Island	8,720,494
Hong Kong	91.924.804	Nansei Islands	8,049,074
Germany	64.702.905	Republic of South Africa	7,787,578
Phillipines	61,082,929	Spain	6,738,287
Great Britain	45.726,953	Brazil	5,578,550
South Vietnam	44,615,349	Denmark (except Greenland)	5,457,478
Canada	29,584,426	Argentina	5,229,347
Thailand	25,509,831	Peru	5,110,143
Netherland-Holland	21.821.785	Cambodia	5,010,865
France	21.189,655	Norway .	4,659,142
Belgium-Luxemburg	19,722,359	Panama	4,237,520
New Zealand	17,357,701	Finland	4,034,583
Indonesia	16,334,731	New Guinea	3,963,213
Italy	15,246,351	Chile Chile	3,491,401
Sweden	14,955,816	Columbia	3,291,154
Trust Territory of the Pacific	MILES TATES	Pakistan	3,046,070
Island (except Guam)	14,635,292	Laos	2,100,498

REGION 28: San Francisco, California: Eureka: Monterey: Stockton: Oakland: Richmond: Alameda: Crockett: Sacramento: Martinez: Redwood City: Selby: San Joaquin River (Including Antioch, Mayberry Slough, Pittsburg; excluding Stockton): San Pablo Bay (Including San Pablo, Mare Island Strait, Oleum, Vallejo): Carquinez Strait (Including Benicia, Port Costa; excluding Crockett, Martinez, Selby) and Suisun Bay (Including Avon, Suisun Slough, Sacramento Point).

14 Comparative Tax and Assessment	Ratio of Assessed Value to County Market Value		Taxable Property Value (000)		July, 1972 Population	Per Capita Tax Rate Valuation . Range	
Data in the San Francisco Bay Area,			ASSESSED	TOTAL			
1972-1973 Fiscal Year	Alameda	25.5%	\$ 3,097,583	\$12,147,384	1,095,800	\$11,085	\$ 8.96-\$15.56
	Contra Costa	24.4	1,877,361	7,694,102	583,400	13,188	7.68- 15.44
	Marin	23.6	730,480	3,095,254	208,500	14,845	8.32- 14.96
	Napa	. 23.5	233,347	992,966	84,400	11.765	5.88- 16.12
	San Francisco	23.0	2,344,260	10,192,434	685,600	14,866	12.59
	San Mateo	23.9	2.068,928	8,656,603	560,400	15,447	7.92- 13.72
	Santa Clara	24.7	3,400,551	13,767,412	1,140,800	12,068	8.16- 14.24
	Solano .	23.8	413.115	1.735.777	182,400	9,516	6.96- 13.77
	Sonoma	22.8	588,839	2,582,627	219,800	11,750	3.84- 15.80
	San Francisco Bay		\$14 754 A64	\$60 864 559	4 761 100	212 726	



Directory of

Official Representatives of Other Nations

in the San Francisco Bay Area



San Francisco Area World Trade Association
The International Department of the
Greater San Francisco Chamber of Commerce
465 California Street, San Francisco, Ca.94104
Telephone 415-392-4511

Official Representatives



G. - Consul General

V.C. - Vice Consul
T.C. - Trade Commissioner
Tr. C. - Travel Commissioner
Ch. - Chancellor

Coun. - Counselor

Comm. - Commerciai
Hon. - Honorary
Dir. - Director
Info. - Information

Comm. A. - Commercial Attache

Info. - Information
Dep. - Deputy
Cons. A. - Consular Attache



ARAB REPUBLIC OF EGYPT

Naguib Fakhry, C.G. Abdelhamid Onsy, C. Miss Nevine Simaika, V.C. 3001 Pacific Avenue S.F. 94115 348-9700

ARAB INFORMATION CENTER

Khalid Babaa, Dir. Russ Building 235 Montgomery St., #666 S.F. 94194 866-5911

U.S. ARAB CHAMBER OF COMMERCE

(Pacific, Inc.): C. H. Cappe, President 777 Jones Street S.F. 94109 441-8808

ARGENTINA

Francisco Julian Licastro, C.G. Adolfo E. Nanclares, Dep. C. 870 Market St., #408 S.F. 94102 982-3050, 982-3070

AUSTRALIA

John D. McCredie, D.F.C., C.G.
Thomas Ross, C.
John V. Lawrence, V.C.
Bruce G. Hunt, V.C.
Stanley J. Maliphant, Dep. C. G. (Comm)
Robert Gee, C. (Comm)
Robert W. Hincksman, C. (Info)
Allan E. Rice, C. (Immigration)
Joseph Rodigari, V.C. (Immigration)
Adrien Giuffre, V.C. (Immigration)
Miss Noelle Campbell, V.C. (Immigration)
360 Post Street
S.F. 94108 362-6160

AUSTRALIAN-AMERICAN ASSOCIATION

W. A. Lusse, President P.O. Box 3450 S.F. 94119 392-4100

AUSTRIA

Paul A. Eisler, Hon. C. 105 Montgomery Street S.F. 94104 986-4040

BELGIUM

Guido M. Vansina, C.G. Mino Writer, Comm. A. Miss Johanna Melis, Cultural A. T.W. Tsan, Ch. 100 Bush St., 14th Fl. S.F. 94104 986-2883, 986-2884

BOLIVIA

Luis Del Carpio L., C.G. Mario Araoz-Levy, Hon. C. Rodolfo Ledezma, Dept. Hon. C. 821 Market Street S.F. 94103 492-5173

CANADA

Robert M. Adams, C.G.
Carl E. Rufelds, C. (Sr..T.C.)
F. Sharp, C. (Manpower & Immigration)
Christian Sarrazin, V.C. & Asst. T.C.
Dennis B. Butler, V.C.
C. Fontaine, V.C. (Asst. T.C.)
Donald G. Myatt, V.C.
Francois Beaulne, V.C.
One Maritime Plaza
S.F. 94111 981-2670

CANADIAN GOVT.

John Bunt, Manager
Alcoa Building
One Maritime Plaze, #1180
S.F. 94111 961-8515

BRITISH COLUMBIA GOVT. DEPT. OF TRAVEL

Harry Harrod, Dir. 100 Bush St., #400 S.F. 94104 961-4780

CHILE

Carlos Matus, C.G. Marcelo Maturana, Press A. & Cultural Grace Toro, Ch. 870 Market St., #541 S.F. 94102 982-7662

REPUBLIC OF CHINA

James Y. S. Lee, C.G.
Hung Tu, G.
Paul Mao, C.
Peter S.J. Chang, C.
Chi-Chang Liang, C.
Thomas S.C. Chao, V.G.
K. H. Tam, V.C.
Chih-Cheng Sung, V.C.
R. T. Ching, Ch.
Yu-Fang Sheng, Ch.
Frank S. Y. Chao, Ch.
300 Montgomery St., #535
S.F. 94104 362-7680, 362-7681

CHINESE CHAMBER OF COMMERCE

Stephen Fong, President 730 Sacramento Street S.F. 94108 982-3000

CHINESE CULTURAL OFFICE

Liu Ting Yih, C. 391 Sutter St., #310 S.F. 94108 398-4979

COLUMBIA

Alvro Munevar, C. Ines Llano Wells, Dep. C. Elsa Passos. Ch. 9 First St., #510 & 512 S.F. 94105 362-0080

COSTA RICA

Rodrigo Carreras, C.G. Virginia Mata, V.C. Ana Maria Bennet, Hon. C. Enrique Saenz, Hon. V.C. Raul Arias, Hon. V.C. Mireya C. Clee, Ch. 870 Market St., #452 S.F. 94102 392-8488

REPUBLIC OF CYPRUS Anastassics K. Simonidis, Hon. C. 2033 Webster Street

DENMARK Roger Lehmeier, C... One Embarcadero Center, #1016

Oakland, CA 94609 893-1661

S.F. 94111 781-1309, 781-1310 DOMINICAN REPUBLIC

Francisco A. Jimenez, C. Miss Altagracia Jimenez R., Cultural A. Arthur J. Fritz, Hon. C. Mrs. Cecilia Rendon Dalmau, Hon. V.C. 821 Market St., #821 S.F. 94103 781-7651

ECUADOR

Francisco Barona Anda, C.G. Richard F. Angotti, Hon. C. 870 Market St., #858 S.F. 94102 391-4148

EL SALVADOR

Julio Cesar Bermudez, C.G. Raul Salvador Sorel, V.C. 870 Market St., #721 S.F. 94102 781-7924

ETHIOPIA

Victor B. Levit, Hon. C. 465 California St., #600 S.F. 94104 397-2222

FINLAND

Veikko O. Huttunen, C.G. Timo Arjas, V.C. Equitable Life Bldg., 18th Fl. 120 Montgomery Street S.F. 94104 981-4656, 981-4673

FRANCE

Emmanuel de Casteja, C.G.
Bertrand Rault, Dep. C.G.
Louis Nicolas, C.
Arlette Benais, V.C.
Jacques Beauroy, C., Cultural A.
2570 Jackson Street
S.F. 94115 922-3255

Alain Deroulede, C. Scientific A. One California St., #2770 S.F. 94111 421-8636

Serge Golofier, C. (Comm. Coun) Marc Beillard. C. (Comm. A.) Georges Roland Puravet, Industrial A. 400 Montgomery St., #908 S.F. 94104 781-0986

FRENCH GOVT. TOURIST OFFICE

Ms. Lucette Sebba, District Mgr. 323 Geary St., #417 S.F. 94102 986-4161

GERMANY

Lothar Schuenke, C.G.
Heinz Pallasch, Dep. C.G.
Bruno Wuestensberg, C. (Comm)
Joseph Muellers, V.C.
Norbert Pahl, V.C.
Reinhard Paellmann, Cons. A.
Miss Margareta Weigt, Cons. A.
601 California Street
5.F. 94108 981-4250

GERMAN NATL. TOURIST OFFICE Hans Nykamp. Acting Dir. 323 Geary St., #608 S.F. 94102 986-0796

GREAT BRITAIN

Robert Alexander Farquharson, C.G.
Louis Sherbourne, Dep. C.G.
Douglas Brockfield, C.
Donald Hubert Stokee, M.B.E., C. (In
Peter James Marshall, V.C. (Comm)
Thomas Noel Guina, V.C. (Comm)
Alan John Mollet, V.C.
Kevin McNamara, V.C. (Comm)
Dennis Arthur Derlington, V.C. (Com
Mrs. Joyce Ballinger, Pro-Consul
120 Montgomery Street
S.F. 94104 961-3030

BRITISH-AMERICAN CHAMBER OF COMMERCE

A. G. Fleming C.B.E., President Frank Eiton, Manager 68 Post St.; #714 S.F. 94104 397-0250

GREECE

Charalambos Papedopoulos, C.G. Spyros Setirhenas, V.C. (Comm) Mrs. Aretic Calligas, Ch. 2441 Gough Street S.F. 94123 - 775-2102, 775-2103

GUATEMALA

Vicente Morales M., C.G. Mrs. Virginia Vetejada, Ch. 870 Market Street S.F. 94102 781-0118, 781-0119

HAITE

Oscar E. Carcelen, Hon. C.G. David Carcelen, Ch. Pier 30 The Embercadero S.F. 94107 957-1189

HONDURAS

Guillermo Caceres-Pineda, C.G. R. Victoria Midence, Ch. Carlos Callejas, Comm. A. 870 Market St., #451-453 S.F. 94102 392-0076

HONG KONG TOURIST ASSOCIATION

J.G. O'Donnell, President—the Americ Robert F. Reynolds, Dir/Western Regi 160 Sansome St., #1102 S.F. 94104 989-5005

ICELAND

Donald Henry Stoneson, Hon. C. 3150 - 20th Avenue S.F. 94132 564-4007

INDIA

R.C. Arora, C.G.
Har Bans Singh, C. (Info)
Mrs. Mohini H. Singh, C. (Culture)
R.N. Parjan, C. (Comm)
S. Sadasivam, C. (Education)
O.S. Dhawan, V.C.
215 Market Street
S.F. 94105 982-7036, 982-7037

INDONESIA

Icia Senduk, C.G.
Cinawan Tjiptosumiarso, C.
Kartawidjaja, V.C. (Comm)
Bani, V.C.
Lifornia St., #700.
F 34104 982-8986, 982-8987

PACIFIC INDONESIAN

Tomlinson, President

Morld Trade Center

S 94111 433-2491

IRAN

Phriz Safinya, C.G.
Mostafa Moussevi, Dep. C.G.
Assadollah Karim-Nejad, C.
Ayoub Ghamami, C.
Ayoub Ghamami, C.
Ali Phlavanha, V.C.
Mostafa Mahnoudi, Dep. C.
Miss Nezhat Shoai, Cons. A.
Jafar Faghihnia, Cons. A.
Shahla Ganji, Cons. A.
One Embarcadero Center
Suite 1301
S.F. 94111 986-3500, 986-3501

Brendan Moran, C.G. 881 Market Street S.F. 94105 392-4214

IRISH TOURIST BOARD
Harry Gogarty, Rgl. Mgr., West Coast
ga: Market Street
5.F 94105 781-5686

EISRAEL

Dr Shlomo Tadmor, C.G. Zw Gabav, C. Am Kedem, V.C. 305 Montgomery Street, #1000 5.F. 94104 981-2788

LITALY

Pado Emilio Mussa, C.G. Pranno Squadrilli, Dep. C.G. 23-41 Abster Street 3 4115 931-4924

Pers O Mustacchi, Hon. V.C. (Berietev) 20 Autornia Street 51 +4118 668-2626

TALIAN GOVT. TRAVEL OFFICE

Chilleri, Tr. C. Francis Hotel
Francis Hotel
Francis J. 2nd Fl.
4119 392-6206

TALIAN TRADE COMMISSIONER

Centile, T.C. 22 California St., #2560 24 24 398-1574

WORY COAST

er. Hon. C.G. erv Street 4 981-6330

JAPAN

wroka, C.G.

mirroto, C.

hanagawa, V.C.

921-8000

JAPANESE CHAMBER OF COMMERCE

Tamotsu Nakamachi, President Yukio Kumamoto, Exec. Secy. World Trade Center #137 S.F. 94111 986-6140

JAPAN TRADE CENTER
Haruyo Matsubara, Exec. Dir.
1737 Post Street
S.F. 94115 922-0234
JAPAN INFORMATION SERVICE
Consulate General of Japan
1737 Post St., #4-5

JAPAN NATL.
TOURIST ORGANIZATION

S.F. 94115 921-7221

Takahide Yamada, Director 1737 Post Street S.F. 94115 931-0700

REPUBLIC OF KOREA

Chan Yoon, C.G.
Man Sung Limb, C.
Heungsoo Kim, C.
Jung Kyung Sung, V.C.
Heung Jae Shin, V.G.
Sang Koo Shim, V.G.
3500 Clay Street
S.F. 94118 821-2252, 921-2253

MALAGASY REPUBLIC

Murray Richards, Hon. C. 1800 Russ Building 235 Montgomery Street S.F. 94104 981-6656

REPUBLIC OF MALAW!
J. Anthony Winston, Hon. C.
200 Walnut Street
S.F. 94118 348-0514

MALAYSIA AC

Harry L. Haehl, Hon. C.G. Two Embarcadero Center, #2600 S.F. 94111 421-6570

MALTA

Charles J. Vassallo, Hon. V.C. 2564 San Bruno Avenue S.F. 94134 468-4321

MEXICO

Lic. Alberto Becerra-Sierra, C.G. M. Rubi, Dep. C.G. Leocadio Beytia Vega, C. Miss Alicia Arcos. V.G. 870 Market St., #516 S.F. 94102 392-5554, 392-5555

MONACO

Mme. Dagmar de Pins Sullivan, Hon 2209 Pacific Avenue S.F. 94115 362-5051, 567-8290

THE REPUBLIC OF NAURU
Carlton Skinner, Hon. C.G.

Carlton Skinner, Hon. C 110 Sutter Street S.F. 94104 392-2196

KINGDOM OF NEPAL

John A. Vietor, Jr., Hon. C. 120 Green Street S.F. 94111 777-5555

NETHERLANDS

Jean Weidema, C.G. Nicolaas Van Den Pol, C. E.M. Revius. Dir. of Chancery 601 California St., #712 S.F. 94108 981-8454, 981-6455

NETHERLANDS NATL. TOURIST OFFICE C. Kick Kammeijer, Dir. 681 Market St., #941 S.F. 94105 781-3387 NEW ZEALAND

S. Maxwell Hope, M.B.E., C.G. C.H.S. Rodden, C. (Comm) Anna L. Todd, V.C. One Maritime Plaza, #970 S.F. 94111 788-7430

NEW ZEALAND GOVT.

Lang Manning, Tr. C. One Maritime Plaza S.F. 94111 788-7404

NICARAGUA

Francisco Arauz B., C.G. Sra. Dora Castillo de Cordoba, V.C. 475 Eucalyptus Drive S.F. 94132 661-7661

NIGERIA

Pascal Nnochiri, C.G. B.K. Alabi, V.C. B.J. Umoren, V.C. M.N. Orupabo, V.C. 360 Post Street S.F. 94108 433-6500

NORWAY
Per C. Pröitz, C.G.
T.A. Rafoss, C.
One Embarcadero Center
Suite 2609
S.F. 94111 986-0786

PANAMA Mme: Camila M. Vives, C.G. 58 Sutter St., #536-540

S.F. 94104 362-1145

PARAGUAY
Donald M. Haet, Hon. C.G.
870 Merket Street
S.F. 94102 982-9424

PERU

Carlos Vizquerra, C.G. Miss Hilda Palermo C., V.C. 870 Market St., #457 S.F., 94102 382-5185

REPUBLIC OF THE PHILIPPINES

Trinidad Alconcel, C.G., Sime D. Hidalgo, C. 447 Sutter Street S.F. 94108 433-6668

PORTUGAL

Antonio Lopes Da Fonseca, C.G. Antonio De Sousa Bettencourt, V.C. Hazel C. Arhodes, Ch. 3298 Washington Street S.F. 94115 348-3400

SENEGAL

William Greene, Hon. C. P.O. Box 408 Mill Valley, CA 94941 383-3229, 585-0136

SINGAPORE ECON. DEVELOPMENT BOARD S.P. Leong, Dir. 44 Montgomery St.. #2856 S.F. 94104 391-0756

SINGAPORE TOURIST
PROMOTION BOARD
Morgan Lawrence, Mana

Morgan Lawrence, Manager 251 Post St., #308 S.F. 94108 391-8476

SOUTH AFRICA

Anthony F. Drake. C.G. Adriean J. A. Woudstra. V.C. 120 Montgomery Street Suite 1600 S.F. 94104 392-4945 PAIN

Jose Antonio de Urbina, C.G. 3600 Baker Street S.F. 94123 922-2995, 922-2996 Alberto Pico-Maeso, Cumm. A. 870 Market St. #850 S.F. 94102 397-1853, 397-1397

SPANISH NATL. TOURIST OFFICE Jose Antonio Nunez de las Cuevas, Mgr. 209 Post St., #710

SWEDEN

S.F. 94108 986-2125

Hans E. Skold, C.G.
Carl E. Westberg, C.
Lars Malmstrom, C. (Info)
Magnus Eriksson, V.G.
Miss Winni Fejne, V.C.
1960 Jackson Street
S.F. 94109 ..775-6104, 775-6105

SWEDISH-AMERICAN CHAMBER OF COMMERCE L. Lewendal, Managing Dir. World Trade Center S.F. 94111 781-4188

SWEDISH INFORMATION SERVICE
Consulate General of Sweden
Lars Malmstrom, Info. Officer.
1960 Jackson Street
S.F. 94109 775-6104, 775-6105

SWITZERLAND

Eduard Brugger, C.G. Fritz Zingg, C.(Comm) Othmar Hutter, Ch. Russ Building, #1035 235 Montgomery Street S.F. 94104 392-7118, 392-7119

SWISS NATL. TOURIST OFFICE

W. Isler, Manager 661 Market Street S.F. 94105 362-2260

UNION OF SOVIET SOCIALIST REPUBLICS
Alexander I. Zinchuk, C.G...
Vladimir N. Porshakov, C.
Vladimir A. Kuleshov, Dep. C.G.
Vladimir P. Pronin, C.
Alexander P. Yermakov, C.
Yuri V. Chemokhud, C.
Stanislav N. Nosov, Comm. C.
Vladimir K. Alexandrov, V.E. (Comm)
Vladislav A. Kuvshinov, V.G. (Comm)
2790 Green Street
S.F. 94123 922-6642, 922-6643

URUGUAY

Guillermo E. Stewart, C. Juan Perdomo, Ch. 847 Columbus Avenue S.F. 94133 928-7474

VENEZUELA

Edmundo Pacheco Vivas, C.G. Diego Bautista Urbaneja, V.C. Jose Miguel Pinerua, C. Beatriz Camejo de Arria, V.C. 870 Market St., #685 S.F. 94103 421-5172, 421-5173

YUGOSLAVIA

Sime Karaman, C.G. Milutin Stojanovic, C. (Economic) Nada Pejovic, V.C. 1919 Sacramento Street S.F. 94109 778-4941

INTERNATIONAL TRADE ORGANIZATIONS

OF THE GREATER SAN FRANCISCO CHAMBER OF COMMERCE



San Francisco Area World Trade Association

International Department Greater San Francisco Chamber of Commerce

Junior World Trade Association

Officers of the San Francisco Consular Corps

Dean Vice Dean

Emmanuel de Casteja Counsul General of France Francisco Barona-Anda Consul General of Ecuador

Secretary-Treasurer

John Senduk

Consui General of Indonesia

Chief of Protocol for the City of San Francisco

Mr. Cyril Magnin 59 Harrison Street, S.F. 94104

^{*}The official roster of the San Francisco Consular Corps may be obtained from: The Secretary-Treasurer of the San Francisco Consular Corps, c1o Consul General of Indonesia, 351 California Street, San Francisco 94104

he San Francisco 3ay Area and Vicinity



California-A National Leader

Industrial Classifications in which California Ranks First in the Nation

Based on value added by manufacture as reported in the 1972 Census.

	Value Added by Manufacture (in Millions \$)					
Classification	California	United States	% of U.S.			
Aircraft Equipment NEC	835.3	2048.9	41			
Canned and Cured Seafood	67.8	199.1	34			
Food Preparations NEC	241.6	1805.3	13			
Bread and Related Products	385.0	3530.0	11			
Blended and Prepared Flour	73.1	306.8	24			
Canned Fruits and Vegetables	521.8	1625.1				
Dehydrated Fruits, Vegetables, & Soups	90.9	235.7	32			
Frozen Fruits and Vegetables	113.0	697.8	39			
Cement, Hydraulic	130.4	1157.7	16			
Electronic Computing Equipment	888.2		11			
Engineering and Scientific Instruments		3410.7	26			
Optical Instruments and Lenses	106.2	680.9	16			
	92.4	379.8	24			
Ready-Mixed Concrete	171.8	1756.7	10			
Phono Records, Recording Tape	81.0	375.6	22			
Wines, Brandy, and Brandy Spirits	297.6	407.9	73			
Bottled and Canned Soft Drinks	211.6	2352.1	9			

NEC Indicates Not Elsewhere Classified

Basic Source: U.S. Census of Manufactures, 1972.

Value of Mineral Production in California, 1970-1973

(in Thousands S)

1970	1971	1972	1973
\$1,901,096	1,922,129	1,851,633	2.048.130


Source: Division of Mines and Geology, California State Department of Conservation, in cooperation with the U.S. Bureau of Mines; and the Research Department, Security Pacific Bank.

Total Retail Trade Top Three States vs. The United States

(in thousands S)

	1954	1958	1963	1967	1972
California	\$ 15,643,974	\$19,947,936	\$26,888,554	\$33,498,184	\$48,893,815
New York	18,116,095	20,793,319	23,977,310	29,091,471	39,173,270
Illinois	11,018,913	12,790,317	15,190,141	19,252,390	25,922,919
United States	\$170,568,377	\$200,364,678	\$244,201,777	\$310,214,393	\$459,240,169

Source: Census of Retail Trade for 1954, 1958, 1963, 1967, and 1972, Bureau of the Census, U.S. Department of Commerce, and the Research Department, Security Pacific Bank.



Around this crossroads are the headquarters of 27 banks with international services, 18 foreign and 9 domestic; there is no global banking service that is not available within a few blocks. There are 120 investment houses, 72 of them headquartered in the Financial District. Most of San Francisco's trading houses serving clients around the nation are nearby, as are 65 shipping lines and 24 shipping agencies. In the Financial District or near its periphery are 59 foreign delegations—more than in any other U.S. city.

As a banking center, San Francisco is second only to New York in per capita bank debits. The top ten banks in the city have combined resources of more than \$89 billion, up 16.5 percent from \$77 billion in 1973. With the growth of foreign trade, the city has expanded as a center for import/export financing. The Bay Area's importance as a financial center can best be illustrated by its share of total bank deposits—more than \$26 billion in deposits for 1974.

San Francisco is the western regional center for Federal government services; Western states head-quarters for the Federal Reserve Bank and the Federal Home Loan and Savings Associations are located in in the Financial District.

Top Ten Banks

Banks and	Bank	Holding	Companie	3
-----------	------	---------	----------	---

Ra 1974	nk 197	Name	Headquarters	Business	Resources (\$000)	Employees
1	1	BankAmerica Corporation	San Francisco	Holding Company	\$60,376,458	62.377
2	2	Wells Fargo & Company	San Francisco	Holding Company	12.675.123	
3	3	Crocker National Corporation	San Francisco	Holding Company	10,290,179	
4	4	BanCal Tri-State Corporation	San Francisco	Holding Company	3.046,642	
5	5	Bank of Tokyo	San Francisco	Bank	1,047,812	.,
6	6	The Sumitomo Bank of California	San Francisco	Bank	797.889	643
7	7	Central Banking System, Inc.	Oakland	Holding Company	499,523	
8	8	The Hibernia Bank	San Francisco	Bank	353.628	523
9	9	Barclays Bank of California	San Francisco	Bank	352,459	
10	10	First National Bank of San Jose		Bank ,	310,529	833

Savings and Loan and Savings and Loan Holding Companies

Asset	Rank 197	3 Name	Headquarters	Business	Assets (\$000)	Employees
1 2 3 4 5	2 3	Imperial Savings and Loan Association Citizens Savings and Loan Golden West Financial Corporation Fidelity Financial Corporation California Financial Corporation	San Francisco Oakland San Francisco	Savings and Loan Holding Company Holding Company	5 1,549,138 1,505,637 869,750 751,338 723,849	415 372 361
61 3 3 0	4 7 5 9	Northern California Savings and Loan	Palo Alto San Francisco San Francisco San Francisco	Savings and Loan Savings and Loan Savings and Loan Savings and Loan	707,775 505,367 504,265 419,252 179,822	223 270

mpanies Headth affered in the San Francisco Bay Area

Source San Francisco Business Magazine's The Big Fifty - Ratings of the Largest Corporations in the Bay Area and the Research Department Security Pacific Bank.

The Big Fifty

LEADING COMPANIES IN THE SAN FRANCISCO BAY AREA

Industrial Companies			
quarters	Business		Sales Net Wo —S000—

	Rank	Nama	Handauertesa	Pusinasa	Sales Net Worth S000- Employees		
1974	1973	Name .	Headquarters	Business	-\$06	18— E	mployees
1	1	Standard Oil Company of California	San Francisco	Petroleum Products	\$18,775,207	\$6,450,186	39,540
2	2	Safeway Stores, Inc		Retail Grocer	8,185,190		121,355
3	3	Lucky Stores, Inc		Retail Grocer	2,701,771	202,554	40,000
4	4	Transamerica Corporation		Diversified Services	2,202,161	838,036	25,300
5	5	Foremost-McKesson, Inc.		Drugs, Food, Chemicals, Land Development	2,146,996	236,689	17,100
J	0	1 Oromost moncososi, mo:	Our Hunoisou	brugo, i cou, orientedio, cana bevelopment	2,170,000	200,003	17,100
6	7	Crown Zellerbach Corporation	San Francisco	Paper Manufacturer	1,766,000	744,811	31,000
7	8	Kaiser Aluminum & Chemical Corporation	Oakland	Aluminum Products	1,735,501	750,031	26,910
8	6	Southern Pacific Company	San Francisco	Transportation	1,712,797	1,791,902	45,000
9	_	Fireman's Fund American Insurance Companies	San Francisco	Insurance	1,341,601	486,386	12,878
10	27	Kaiser Industries Corporation	Oakland	Diversified Holdings and Operations	1,097,000	526,735	23,000
11	9	Del Monte Corporation		Food Producer and Distributor	1,042,608	273,437	32,000
12	12	Levi Strauss and Company		Apparel Manufacturer and Wholesaler	897,696	206,005	30,141
13	11	Hewlett-Packard Company		Electronics Equipment and Supplies	884,053	457,679	29,000
14	10	Consolidated Freightways, Inc.		Trucking	798,579	147,210	17,442
15	20	California and Hawaiian Sugar Company	San Francisco	Sugar Refining	744,000	60,000	1,700
16	16	Clorox Company	Oakland	Household Products, Food Service	537,601	125,620	6,400
17	14	Di Giorgio Corporation		Consumer Products, Land Resources	507,986		
18	21					74,235	5,127
19		Utah International, Inc.		Mining, Ocean Shipping, Land Development	501,227	448,256	4,500
_	15	Potlatch Corporation		Forest Products	487,868	264,480	10,229
20	. 17	United Grocers, Ltd	нісптона	Wholesale Grocery Co-op	443,946	7,680	1,307
21	18	Guy F. Atkinson Company	So. San Fran.	Heavy Construction	406,810	46,293	9,000
22	26	Wilbur-Ellis Company	San Francisco	Commodity Trader	400,000	25,300	1.600
23		Fairchild Camera and Instrument Corporation	Mountain View	Electronics Equipment Manufacturer	384,933	159,390	18,092
24		Longs Drug Stores, Inc.	Walnut Creek	Retailer	339,567	60,741	3,500
25		Marcona Corporation	San Francisco	Shipping, Mining	323,063	176,498	4,150
					020,000	170,100	4,100
26		Saga Corporation		Institutional Food Management Service	294,794	33,232	30,000
27		Fibreboard Corporation		Paperboard and Building Materials	293,826	95,490	6,300
28		Varian Associates	Palo Alto	Electronics Equipment Manufacturer	293,005	127,673	10,392
29	25	Ampex Corporation	Redwood City	Electronics Equipment Manufacturer	272,455	51,830	15,000
30	49.	Natomas Company	San Francisco	Holding Company	269,132	213,369	600
31	_	Industrial Indemnity Company	San Francisco	Insurance	266,000	N.A.	21,000
32	_	State Compensation Insurance Fund		Insurance	255,400		1,695
33		Envirotech Corporation		Pollution Control and Process Equipment			•
34					238,437	75,762	N.A.
35		Arcata National Corporation		Printed Products. Forest Management, Lumber	234,411	88,020	8.600
00	00	American Fieshent Lines Ctu	San Francisco	Ocean Shipping	222,966	113,301	850
36	28	Hyatt Corporation	Burlingame	Hotels	217,907	61,582	15,000
37	32	Memorex Corporation	Santa Clara	Computer Equipment and Products	217,627	(23,667)	4,800
38	37	Syntex Corporation	Palo Alto	Pharmaceutical Products	217,530	255,307	6,200
39		PVO International, Inc	San Francisco	Diversified Food. Chemical and Agricultural Co	210,816	21,333	1,185
40	35	Kaiser Cement & Gypsum Corp	Oakland	Cement, Gypsum, Construction Material	193,000	104,000	3,200
	24						
41	34	Pay Less Drug Stores	Oakland	Retailer	191,545	25,367	3,273
42	39	California Canners & Growers	San Francisco	Canned Food and Drinks	162,182	23,718	1,200
43		Hughes Airwest		Air Carrier	159,914		3,800
44		Dymo Industries. Inc.	San Francisco	Visual Communication Products and Systems	156,897	46,690	6,100
45	46	Itel Corporation	San Francisco	Data Processing and Equipment Leasing	143,000	62,000	1,400
46	38	Dean Witter Organization	San Francisco	Investment Securities	141,097	66,233	4,400
47	48	Pacific Lumber Company	San Francisco	Lumber and Plywood Manufacturer	129,111	95,180	2,699
48	45	American Building Maintenance Industries	San Francisco	Holding Company and Janitorial Service	128,804	26,032	16,000
49		Koracorp Industries, Inc.	San Francisco	Sportswear Manufacturer	128,611	8,291	5,000
50	47	Homestake Mining Company	San Francisco	Mining and Exploration	125,722	122,664	2,042
			- Carr 10101000	mining and Laboration	120,122	144,004	2,046
						A 10 10 10 10 10 10 10 10 10 10 10 10 10	F 10.

Source: San Francisco Business Magazine's The Big Fifty-Ratings of the Largest Corporations in the Bay Area and the Research Department, Security Pacific Bank. ". " of Available."

n the Financial District, which ntinues to expand to the east and outh, are the executive headquarters worldwide leaders in business and idustry: 28 of the Fortune "500" are San Francisco, in addition to the ome offices of 300 firms with assets ceeding \$1 million. But the finanid impact of these firms is perhaps est explained in financial terms. 5an Francisco Business reported in uly 1975 that 11 Bay Area corporaions turned in sales of more than \$1 pillion each the previous year, and hat the combined sales of the Big Fifty exceeded \$55 billion, up more han 45 percent from the 1973 level.


And, of course, the giants of business and finance are only part of the story. They help create an economic limate that is favorable to smaller estitutions and fosters the growth of

the many services needed by business. The service industries are the fastest-growing sector of San Francisco's economy. Business services accounted for more than 23 percent of city service employment in 1972. The service industries tend to cluster around the Financial District, providing big business with legal, advertising, design, accounting, public relations, printing and computer services.

The educational level and cultural diversity of San Francisco's population enhance the opportunities for commercial expansion and for innovative products and services. Per capita income in the Bay Area has traditionally been among the highest in the country, some ten percent higher than the state average in 1970. Measured by total personal income, the Bay Area is the richest market in a rich state, with 26.1 percent of the state's wealth. This means that the Bay Area resident has more money to spend—and he spends it.

San Francisco's population provides both an inexhaustible pool of well-educated, highly skilled white collar workers and a sophisticated consumer market for goods and services. Almost two-thirds of San Francisco's residents are high school graduates, with approximately 32 percent having attended college from one to four years. White collar administrative employment is expected to be a major growth sector in the coming years, with San Francisco a primany beneficiary of this growth.

Business and industry are well-served in the Bay Area by various centers of research and development. In addition to Stanford University and the University of California at Berkeley, there are more than 40 colleges and universities in the region, as well as some 265 private research organizations. There is a good chance that tomorrow's most innovative and profitable products are being developed in the Bay Area today.




Nine County Average Incomes

Per Household Average Income

rei nouseiloid Average moonie				
Year	County			
1973	Alameda	\$13,528		
1972		\$12,667		
1973	Contra Costa	\$15,754		
1972		\$14,974		
1973	Marin	\$17,604		
1972		\$16,430		
1973	Napa	\$12,410		
1972		\$11,641		
1973	San Francisco	\$13,110		
1972		\$12,095		
1973	San Mateo	\$16,876		
1972		\$15,780		
1973	Santa Clara	\$15,948		
1972		\$14,518		
1973	Solano	\$12,731		
1972		\$11,858		
1973	Sonoma	\$11,781		
1972		\$10,928		
1973	Average	\$14,415		
1972		\$13,629		

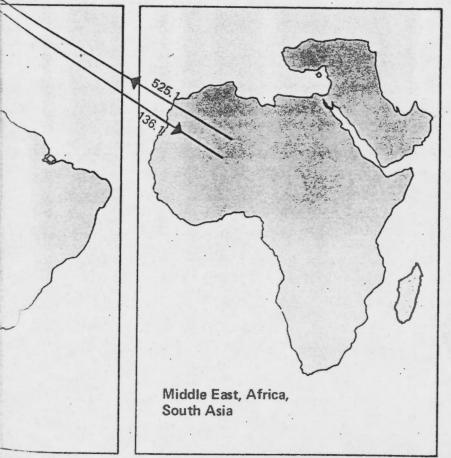
Source: San Jose Mercury-News,



San Francisco's Leading Customers

(Millions of Dollars)

1. Japan	\$1,300.0
2. Australia	421.2
3. Singapore	
4. Korea	
5. Taiwan	178.3
6. Hong Kong	174.7
7. Philippines	169.8
8. Malaysia	
9. West Germany	. 112.5
10. United Kingdom	93.3
11. South Viet Nam	
12. Indonesia	
13. Canada	67.8
14. Thailand	52.6
15. Netherlands	
16. New Zealand	
.17. France	47.2
18. Brazil	30.6
19. Belgium & Luxembourg	29.6
20. Italy	29.6



San Francisco's Leading Suppliers

(Millions of Dollars)

1. Japan	. \$ 781.0
2. West Germany	263.5
3. Indonesia	
4. Saudia Arabia	221.2
5. Hong Kong	203.5
6. Philippines	
7. Korea	
8. Iran	157.4
9. Singapore	
10. Malaysia ,	146.5
11. Taiwan	141.8
12. Canada	
13. Venezuela	
14. United Kingdom	81.6
15. France	76.8
16. Italy	
17. Brazil	
18. Colombia	48.2
19. Australia	46.4
20. United Arab Emirates .	41.5

Source:

San Francisco Customs District, 1974


International Gateway City

As an international trade center, San Francisco offers unlimited opportunities for expansion to businessmen with an eye to the future. The rapidly growing economies of the world's developing nations, particularly those of the Pacific Basin, have created new markets for international trade and new products to be imported to the United States. Trade flow around the Pacific exceeds \$100 billion annually and seems certain to double several times before the end of the century.

San Francisco plays an important role in this interchange. Headquarters City offers the financial resources to support foreign trade, transportation facilities for delivering goods anywhere in the world, and the cultural understanding that facilitates international business transactions.

Import/export trade through the San Francisco Customs District has increased dramatically in recent years. From 1970 to 1974, imports rose 196 percent to \$4 billion. In the same period, exports jumped 127 percent to \$4.2 billion. Total import/export trade during 1974 climbed to more than \$8 billion, an impressive growth of more than 150 percent since 1970. In 1974 San Francisco accounted for 36 percent of California's total import/export trade.


San Francisco's primary trading partners are the nations of the Pacific Basin and more specifically, those of the Asian Region. This region accounted for 69 percent of international trade through the San Francisco Customs District in 1974, amounting to more than \$5 billion. Japan alone generated more than \$1 billion in import/export trade through the Bay Area.



As the economies of such countries as Japan, South Korea, the Philippines, Taiwan, and Hong Kong expand, San Francisco strengthens its position as an international trade center. Australia and New Zealand have been recognized as potentially lucrative markets for American products, as well as important sources of raw materials. In addition, San Francisco figures prominently in

opening up the vast trade potential of China to the West.

San Francisco's status as an international trade center is not solely figured on the basis of the city's substantial Pacific trade. In 1974 trade with Europe accounted for more than \$1 billion. Trade with the countries of Latin America reached \$460 million, while trade with the Middle East and Africa totalled over \$600



San Francisco has long been called million. Gateway to the Orient-perhaps a better designation would be Gateway to the World.

Commercial banks are, of course, the principal source of financing for international trade. Within San Francisco's Financial District are 27 banks with international services. These banks are indispensible to the foreign trader, offering services that range from providing currency exchange information to arranging and financing international trade transactions, in addition to furnishing

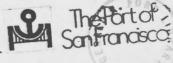
special expertise in different facets of international trade.

The true impact of international financing, according to the president of the Sumitomo Bank of California, can be seen in "the Japanese eating SunKist oranges on the Ginza. Or Americans driving Toyotas. And the British eating Kentucky Fried Chicken in the Kensington Garden section of London."

San Francisco offers all the ser vices needed to put the creative bus nessman in touch with the worl marketplace. Transactions are con ducted more smoothly due to St Francisco's heritage as a meeting place of many cultures. The meltin pot metaphor is best applied to oth less cosmopolitan cities. San Fre cisco, with its sizeable Asian & Spanish-speaking populations, is melting pot, but a place of genu cultural interchange among peop of different races, religions, values, an interchange that is at c the foundation and the result expanding business and trade ties



We've got a lot more coming and going for you than we can squeeze onto this map.



San Francisco, the Livable City-

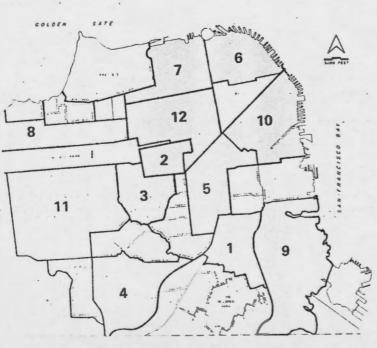
Commuting and Housing

When the work day is over, the offices closed, when the wheels of commerce have stopped turning for another day, a successful city must be more than a place to work. It must be ultimately livable, a place you can call home. And quality of life is excellent in San Francisco. In fact, it was recently named one of the ten most livable cities in the United States in a government sponsored study based on such factors as economy, environment, political structure, social life, and health and education. So when people say that San Francisco is a good place to live, this is more than opinion.

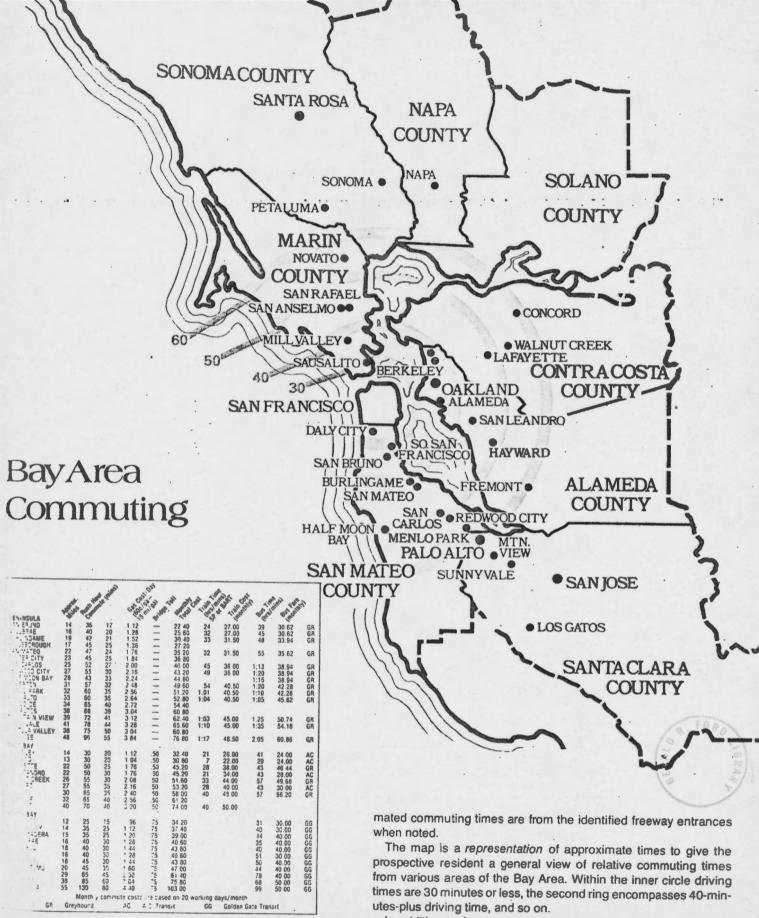


San Francisco Housing

AVERAGE HOME PRICES IN SAN FRANCISCO (compiled by the Bank of America, December 1974)




Bernal Heights District	New Housing \$ 35,000- \$ 60,000	Resale Housing \$ 15,000- \$ 65,000	Rental Homes \$ 100- \$ 350	Condo- minium N/A
2. Buena Vista	N/A	\$ 20,000-	\$ 125-	\$ 50,0
District		\$125,000	\$ 800	\$ 70,0
3. Twin Peaks	\$ 45,000-	\$ 25,000-	\$ 150-	\$ 40,0
	\$150,000	\$175,000	\$1,100-	\$ 90,0
4. Ingleside	\$ 35,000-	\$ 18,000-	\$ 125-	\$ 45,0
District	\$ 50,000	\$125,000	\$ 800	\$100,0
5. Mission	\$ 45,000-	\$ 15,000-	\$ 100-	N/A
District	\$ 70,000	\$100,000	\$ 800	
6. Northeast	N/A	\$ 30,000-	\$ 200-	\$ 50,0
District		\$250,000	\$1,500	\$275,0
7. Pacific Heights & The Marina	N/A	\$ 60,000- \$300,000	\$ 250- \$ 800	\$ 30,0
8. Richmond District	N/A	\$ 35,000- \$275,000	\$ 200- \$1,800	. N/A
South Bayshore District	\$ 35,000- \$ 60,000	\$ 12,500- \$ 60,000	\$ 75- \$ 350	N/A
10. South of Market District	N/A	\$ 12,000- \$ 80,000	\$ 100- \$ 400	· N/A
11. Sunset	\$ 50,000-	\$ 30,000	\$ 200-	N/A
District	\$150,000	\$250,000	\$1,200	
12. Western Addition	N/A	\$ 15,000- \$150,000	\$ 100- \$ 900	\$ 35,1 \$ 40,1



mated commute times are that ... estimates. Using data from various sources, SFB represented the average driving during commuting and non-commuting hours from various ons in the Bay Area to downtown San Francisco.

ages are approximated from city hall to city hall while esti-

In addition to freeway commuting, the Bay Area Rapid Transit System (BART) now connects the East Bay and San Francisco: Southern Pacific has commuter runs down the Peninsula; and AC Transit, Greyhound Bus Lines, and Golden Gate Transit all provide bus service from various sections of the nine-county area into San Francisco.




Arts and Leisure-Something for Everyone

San Francisco is a sophisticated center for the arts, drawing upon its wealth of talent and diversity to offer residents a wide variety of cultural experiences. There's much to choose from — for everyone — in the cosmopolitan city.

The San Francisco Opera, oldest major company in the West, regularly showcases international stars during its season at the War Memorial Opera House, which also houses the San Francisco Ballet and the Symphony, under the spectacular direction of

Seiji Ozawa. In the off-seasor Opera House hosts such en visiting companies as the Ame Ballet Theatre, the Joffrey Balle the Bolshoi.

Professional theatre activity ters around Geary Street, hor the critically acclaimed Am Conservatory Theatre and the lar Civic Light Opera. Theatre can also enjoy the best of Bro or London when these plays often with their original casts, t form at the Curran, the Gea



the Marines Memorial Theatre.

In addition, there are numerous smaller theatre companies, both professional and amateur, scattered throughout the city. The Magic Theatre and the Julian Theatre have pioneered in experimental and avantgarde presentations. At any time of the year in San Francisco it's possible to choose between Shakespearean tragedy, contemporary drama, or musical comedy.

Art lovers can spend hours, even

days, in San Francisco's museums. The San Francisco Museum of Art, located in the Civic Center, houses the city's major collection of modern art and presents special showings of contemporary artists who are not yet well-known. The California Palace of the Legion of Honor, overlooking the Golden Gate from Lincoln Park, has impressive collections of 18th and 19th century French paintings and decorative arts, as well as a widely-praised graphic arts collec-

tion.

In Golden Gate Park the M. Young Memorial Museum he artifacts from all ages, includin Avery Brundage jade collection a special wing of the de Young only museum in the U.S. devote tirely to Asian art, with more 8,000 paintings, sculptures, other examples of the deconarts of Asia. The Exploratorium Palace of Fine Arts offers expertal scientific exhibits and is a fawith children of all ages.

Each year San Francisco hos international film festival, attriby film buffs and celebrities fro over the world. The San Fran festival takes place early in the son, treating residents to a previthe films that may be this year's acclaimed. The city has well ove movie theatres, including s which feature only foreign fill American films of the 1930s-1

In September the San Franches Arts festival turns the Civic (into a fairgrounds of painting, ture, crafts, music, and dance.

Several small clubs around city feature top name jazz enterment. And for the young, or you heart, the rock concerts never to end.

The city has both a Chinese Japanese cultural center, to pay ute to the importance of its Oriental population. Both cosponsor numerous festivals at the year, often featuring not theatre, food, dances, and marts demonstrations.

The list could go on and of Franciscans are appreciative city's cultural offerings. So mu in fact, that there are a num small dance companies, art gal theatre groups, and other coinstitutions which draw their so from the city's residents. It possible to be bored in San cisco—there's always someth see, to do, or to learn.



٠

·~_